J. Braz. Chem. Soc., Vol. 33, No. 8, 844-869, 2022 ©2022 Sociedade Brasileira de Química

# Technological Perspectives and Economic Aspects of Green Hydrogen in the Energetic Transition: Challenges for Chemistry

Lilian L. N. Guarieiro,<sup>a,b,c</sup> Jeancarlo P. dos Anjos,<sup>b,c</sup> Luciana A. da Silva,<sup>©</sup>,<sup>d</sup> Alex Á. B. Santos,<sup>b</sup> Ewerton E. S. Calixto,<sup>b</sup> Fernando L. P. Pessoa,<sup>b</sup> Jose L. G. de Almeida,<sup>b</sup> Miguel Andrade Filho,<sup>b</sup> Flavio S. Marinho,<sup>©</sup>,<sup>b</sup> Gisele O. da Rocha<sup>c,d,e</sup> and Jailson B. de Andrade<sup>®</sup>,<sup>a,b,c,d</sup>

<sup>a</sup>Instituto de Estudos Avançados, Centro Universitário SENAI CIMATEC, 41650-010 Salvador-BA, Brazil

<sup>b</sup>Centro Universitário SENAI CIMATEC, 41650-010 Salvador-BA, Brazil

<sup>c</sup>Instituto Nacional de Ciência e Tecnologia em Energia e Ambiente (INCT), Universidade Federal da Bahia (UFBA), 40170-110 Salvador-BA, Brazil

<sup>d</sup>Instituto de Química, Universidade Federal da Bahia (UFBA), Campus Ondina, 40170-270 Salvador-BA, Brazil

<sup>e</sup>Centro Interdisciplinar em Energia e Ambiente (CIEnAm), Universidade Federal da Bahia (UFBA), 40170-115 Salvador-BA, Brazil



Green hydrogen is a fuel capable of promoting sustainable energy development and is gaining attention in the current global energy transition framework. The global shift toward decarbonization has triggered a substantial boost in the hydrogen industry. This study presents an overview of the current status of hydrogen production, regulation of the green hydrogen segment, hydrogen storage, distribution, and transportation, and final use and application. We also critically discuss the viability of adopting green hydrogen in terms of possible economic and environmental impacts as well as the main challenges and opportunities it represents for the Chemical Sciences.

**Keywords:** green hydrogen, energy transition, sustainable development, decarbonization, defossilization, clean and affordable energy

#### 1. Introduction

Since the Paris Climate Agreement in 2015, governments and businesses worldwide have stepped up, taking the actions needed to reach a global average temperature target well below 2 °C above the pre-industrial levels.<sup>1</sup> Several initiatives are related to reducing greenhouse gas (GHG) emissions (CO<sub>2</sub>, CO, NO<sub>x</sub>, among others) that can occur with the use of technologies aimed at decarbonizing various sectors. Many initiatives have been taken to solve this problem, including encouraging and using biofuels such as biodiesel<sup>2,3</sup> and ethanol. However, green H<sub>2</sub> has been standing out in recent years due to its properties and application possibilities. The global shift toward decarbonization has triggered a substantial boost in the hydrogen (H<sub>2</sub>) industry. This industry, in turn, offers several alternatives for the use of hydrogen in the transition toward a low-carbon economy: as an energy carrier and storage medium for conversion back to electricity, as a fuel for all modes of transport and mobility, and as a potential substitute for fossil hydrocarbons in industries such as steel and petrochemicals.<sup>4</sup> H<sub>2</sub> has gained importance because it is a carbon-free fuel with high heating value and a high energy carrier with less volume, which can significantly reduce carbon emissions.<sup>4</sup>

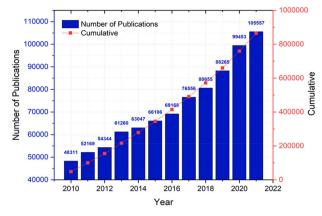
In the last ten years, there has been an apparent increase in interest in research on hydrogen. From 2010 to 2021, the number of published studies on hydrogen more than doubled (Figure 1). VOSviewer software<sup>6</sup> was used to construct networks of scientific publications about "hydrogen" through a search on the Science Direct platform<sup>5</sup> clusters which were built using the words used in the titles and abstracts of the works obtained on hydrogen

<sup>\*</sup>e-mail: jailsondeandrade@gmail.com Editor handled this article: Luiz Ramos (Guest)

(Figure 2a). The formed word clusters show the trends in hydrogen research: as a renewable energy source (signed in red; Figure S1, Supplementary Information (SI) section), as a reagent or product of chemical and physical reactions (green color; Figure S2, SI section), its use in photocatalytic production methods (dark blue; Figure S3, SI section), its use in engines and impact on pollutant emissions (yellow; Figure S4, SI section), its interaction with other materials (purple; Figure S5, SI section), its production through electrochemical reactions using electrocatalysts (light blue; Figure S6, SI section), and ways of storage (orange; Figure S7, SI section). It is interesting to observe in Figure 2b an organization of the clusters formed in relation to the years of publication. The most consolidated themes on hydrogen are closer to the yellow clusters, and the stateof-the-art research is the purple clusters. It means that the topics covered in this review are at the frontier of knowledge about hydrogen, which will be discussed in detail below.

#### 2. The Hydrogen Atom and Molecule

After the Big Bang, the universe was populated by particles such as protons, neutrons, and electrons. In the Nucleosynthesis Era, a sequence of thermonuclear reactions rapidly combined protons and neutrons to give rise to deuterium nuclei and then helium.<sup>7</sup> So, the hydrogen nucleus



**Figure 1.** Number of publications on hydrogen *per* year from January 2010 to September 2021. Source: Science Direct Platform<sup>5</sup> using "hydrogen" as keyword.

with a single proton was the precursor for all other nuclei. Hydrogen is, by far, the most abundant chemical element in the universe, accounting for around 90% of the matter. It is already well established that the stars' radiant energy derives from internal sources caused by nuclear events in which lighter nuclei as protium are fused to create heavier nuclei releasing the energy stored in the nucleus. In nature, the most common type of explosion with nuclear fusion is the hydrogen-rich core-collapse supernovae, known as type II supernovae, observed in star-forming galaxies by the presence of prominent hydrogen lines in their spectra.<sup>89</sup>

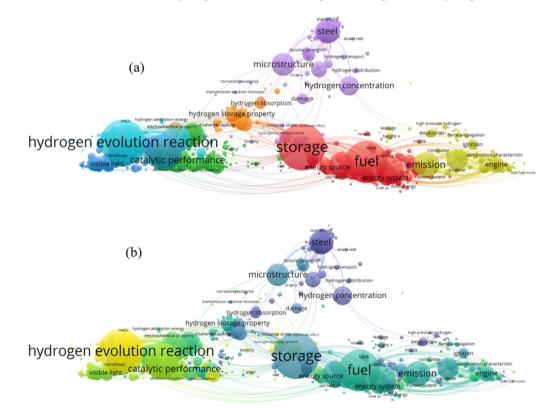


Figure 2. (a) Seven clusters of 725 items using "hydrogen" as the search term and (b) clusters of the evolution of terms over time, which the yellow represents the most consolidated topics.

On Earth, hydrogen is the third most abundant element on the surface when considering the number of atoms and the tenth most abundant by mass. Hydrogen is found in minerals, oceans, fossil fuels, and all living organisms. Hydrogen predominantly occurs as protium, an isotope with a single proton in the nucleus ( $_1^1$ H or P), accounting for 99.986%, followed by deuterium atoms ( $_1^2$ H or D), in which the nucleus also contains a neutron, accounting for 0.014%. The addition of a second neutron in the nucleus forms tritium ( $_1^3$ H or T), a very unstable isotope.

Hydrogen was first isolated and identified by Henry Cavendish<sup>10</sup> in 1766 by reacting several acids with iron, zinc, and tin, showing that it was much lighter than air. Hydrogen was already part of Lavoisier's table of 33 elements, published in his book, *Traité Élémentaire de Chimie*, in 1789.<sup>11</sup> Currently, hydrogen occupies the first position in the periodic table of the elements with the simplest electronic configuration, 1s<sup>1</sup>, with a small radius allowing to form more compounds than any other element.

When hydrogen is combined as a diatomic molecule, it forms dihydrogen (H<sub>2</sub>), a stable, colorless, odorless, tasteless, and nontoxic gas. As a homonuclear diatomic molecule, dihydrogen shows nuclear spin isomers, ortho- and para-hydrogen, with parallel and antiparallel spins, respectively. The different internal energies in  $o-H_2$  and  $p-H_2$  lead to significant differences in physical properties. At low temperatures, the lower energy  $p-H_2$ state is favored, and the equilibrium concentration of o-H<sub>2</sub> gradually increases until it reaches room temperature, when it contains 75% o-H<sub>2</sub> and 25% p-H<sub>2</sub>.<sup>7</sup> The main physical property affected by the nuclear-spin isomerism of hydrogen is thermal conductivity, which is more than 50% greater than for the p-H<sub>2</sub>. Dihydrogen is also a nonpolar and poorly polarizable molecule, implying virtually nonexistent intermolecular forces.

Thus, molecular hydrogen is a gas in the standard state with a very low boiling point. When compressed, the gas deviates from the ideal behavior, with a compressibility factor higher than 1 (Z > 1, where  $Z = \frac{PV}{RT}$ , P = pressure; V = volume; T = temperature; R = universal gas constant), indicating that the H<sub>2</sub> molecules repel each other when they are too close. In addition to the low density, these properties make it challenging to store hydrogen gas. Table S1 (SI section) summarizes some important physical properties of hydrogen gas.

The energy within the chemical bond between the hydrogen atoms (Table S1) can easily be transformed into either heat or electricity. In Lavoisier's table, hydrogen was already described as flammable gas, and in the early 19<sup>th</sup> century, François Isaac de Rivaz developed the first

internal combustion device powered by a mixture of hydrogen and oxygen. The combustion reaction produces water and releases –286 kJ mol<sup>-1</sup> of energy, equivalent to the energy content of ca. 140 MJ kg<sup>-1</sup>, which is greater than any other fuel.<sup>12</sup>

The cold electrochemical combustion of hydrogen, or any other gaseous fuel, is the principle of a fuel cell discovered by Sir Grove more than 180 years ago. However, commercial interest only started in the 1960s, when NASA used fuel cells to provide electrical power for spacecraft in the space program.<sup>13</sup>

A direct current is produced in a fuel cell when hydrogen is oxidized to protons in a gaseous diffusion electrode, releasing electrons to the opposite gaseous diffusion electrode, where oxygen is reduced, with water as the final product. The device converts the chemical energy of the hydrogen fuel into electricity. It will continue to generate electricity as long as external fuel and an oxidant are supplied and do not require recharging. In this way, the versatility of hydrogen in energy conversion with zero carbon emission makes it a perfect energy vector when extracted from a decarbonized source. Although it has a flame temperature similar to other fuels, under the presence of ambient oxygen, its propagation, buoyancy, and laminar burning speed are higher compared with other fuels.<sup>14</sup>

Among the main advantages of the use of hydrogen is its property of producing carbon-free emissions during combustion. In addition to its high calorific power, hydrogen is the lightest reactive gas, making it very economical to be produced from specific routes, becoming an attractive green energy alternative compared with fossil fuels.<sup>15</sup>

#### 3. Possible Sources of Hydrogen

In nature, hydrogen is associated with other elements such as oxygen in water, carbon in hydrocarbons, and other elements in biomass. Nature has developed its own set of catalysts to produce hydrogen or use it as an energy source, such as hydrogenases. A hypothesis is that the genesis of hydrogenase enzymes probably occurred when the Earth had a hydrogen-rich atmosphere, during the first stages of life on our planet, and existing primitive organisms depended on this molecule as an energy source. This enzyme is found in many microorganisms, mainly archaea, and bacteria, but also in some eukaryotic organisms.<sup>16</sup>

Conventional  $H_2$  production technologies include steam reforming of natural gas (methane) and petroleum, catalytic decomposition of natural gas, partial oxidation of heavy hydrocarbons, and coal or coke gasification. These technologies are energy-demanding since high temperatures are applied. In addition, 96% of these  $H_2$  For a long time,  $H_2$  has been produced using fossil fuels as its primary raw material. A classic example is the steam reforming of natural gas (NG), which accounts for 48% of global production.<sup>16,18</sup> In this process, the methane (CH<sub>4</sub>) present in greater amount in NG reacts with water (steam) and produces, in addition to  $H_2$ , carbon monoxide (CO), in a second reaction (water-gas shift) reacts with steam producing carbon dioxide (CO<sub>2</sub>) and hydrogen (equations 1 and 2).

$$\begin{split} \mathrm{CH}_{4(\mathrm{g})} + \mathrm{H}_{2}\mathrm{O}_{(\mathrm{g})} &\rightleftharpoons \mathrm{CO}_{(\mathrm{g})} + 3\mathrm{H}_{2(\mathrm{g})}, \\ & \Delta\mathrm{H}^{0} = +206 \text{ kJ mol}^{-1} \mathrm{CH}_{4} \ (1) \\ \mathrm{CO}_{(\mathrm{g})} + \mathrm{H}_{2}\mathrm{O}_{(\mathrm{g})} &\rightleftharpoons \mathrm{CO}_{2(\mathrm{g})} + \mathrm{H}_{2(\mathrm{g})}, \\ & \Delta\mathrm{H}^{0} = -41 \text{ kJ mol}^{-1} \mathrm{CH}_{4} \ (2) \end{split}$$

On the other hand, other methods can be used to produce hydrogen with low carbon content, such as thermochemical biomass conversion, water by electrolysis, and biochemical methods involving bacteria and algae through anaerobic digestion and fermentation.<sup>17</sup> Thus, the conventional methods used for the production of H<sub>2</sub> are (*i*) thermochemical, (*ii*) electrochemical, (*iii*) photobiological, and (*iv*) photoelectrochemical processes.<sup>13</sup> Additionally, energy from sustainable resources and water must be used to produce green H<sub>2</sub>, also known as H2G. Moreover, hydrogen allows using sustainable energy sources, namely biomass, hydro, geothermal, solar, and wind.<sup>14,19</sup>

A carbon-free hydrogen society has been the goal of the hydrogen energy transition. Thus, the production of the socalled green  $H_2$  has been approached preferentially based on hydrogen production through the electrolysis of water using renewable energy sources. These processes have been in progress for some time, and the production of hydrogen via alkaline water electrolysis is now a mature technology with commercially available megawatt (MW) scale installations.<sup>19</sup>

In this sense, there are two paths to produce "clean"  $H_2$ : (*i*) production from nonrenewable raw material sources (e.g., NG) together with carbon capture and sequestration, or (*ii*)  $H_2$  production, avoiding and/or minimizing the formation of CO<sub>2</sub> and making use of renewable sources of raw materials (e.g., biomass, biogas, among others) and energy (e.g., solar, wind, among others). The latter include the so-called zero-carbon routes, without CO<sub>2</sub> generation and with low carbon (with CO<sub>2</sub> generation reduced to acceptable levels).<sup>20</sup>

Using renewable raw material energy sources does not guarantee that  $CO_2$  will not be formed. Examples

are biomass and biogas, which lead to  $CO_2$  formation in gasification and biofuel reforming processes, among others. However, there are cleaner processes (e.g., electrolysis) that can use a renewable energy source and use it to separate the H<sub>2</sub> present in water without forming CO<sub>2</sub>. Considering how clean a particular technology is in relation to the H<sub>2</sub> and CO<sub>2</sub> formed has motivated several discussions worldwide to establish international standards that indicate acceptable limits of CO<sub>2</sub> emissions in the production of H<sub>2</sub> by different technological routes.<sup>20</sup>

The possibility of obtaining "clean" or renewable H<sub>2</sub> with zero or minimal GHG emissions led to the designation "green H<sub>2</sub>". The first reference on this subject is a 1995 publication<sup>21</sup> that used the term "renewable hydrogen" (hydrogen produced from renewables). As early as 2006, California<sup>22</sup> defined green H<sub>2</sub> as the one produced cleanly and sustainably, using renewable energy sources such as solar or wind. The first mention of green H<sub>2</sub> in the European Union (EU) was in a document establishing the green H<sub>2</sub> economy in Europe.<sup>23</sup> It is possible to find several definitions of green H<sub>2</sub> in the literature, according to the type of energy source and GHG emissions as any:<sup>20</sup> (*i*) renewable source; (*ii*) renewable energy source with an explicit mention of air pollution, safety, and global climate issues; (iii) renewable energy source with an explicit mention of low GHG intensity factors; (iv) renewable source or other zero carbon energy grid with carbon capture and sequestration and/or emissions offsets; (v) renewable and nuclear source; (vi) source (renewable or not) with lowintensity GHG emissions; (vii) low carbon energy source with low environmental impact.

There is a better agreement in recognizing that green  $H_2$  requires using renewable sources, either with or without paying attention to GHG emissions. "Renewable sources" are well defined in the EU Directive 2018/2001/EC (or RED 2).<sup>23</sup> However, from a legal point of view, additional eligibility criteria such as carbon emission intensity limits may be interpreted differently by governments and standards or certification bodies.

Furthermore, there is still no consensus around the world regarding criteria, standards, norms, and legislation that define and certify how green or sustainable a particular route or process is for  $H_2$  production.<sup>20</sup> The lack of a global green  $H_2$  market has been driving several national and international standardization entities intending to facilitate a green  $H_2$  market with a regional and global scope.

#### 3.1. Color-coded hydrogen classification

Just as the term "green hydrogen" has been used, there is an expanded color-based hydrogen nomenclature according to its energy source, production route, and GHG footprint (Figure 3).<sup>24-26</sup> Green hydrogen, the main focus of the present study, is produced from water electrolysis powered by electric energy generated from renewable sources, such as wind, solar, hydro, geothermal, and tidal. It is considered to be zero or minimal carbon emissions.

By the Figure 3 we can identify a palette of at least eight different colors of hydrogen, and among them, green hydrogen. Keeping in mind there is no harmonized systematically defined color-classified hydrogen gas internationally, some definitions may be overlapping to each other or even ambiguous, depending on the interpretation of a given stakeholder<sup>20,27-30</sup> or researcher. In this classification (Figure 3), the black/gray, brown, blue, and turquoise hydrogen are generated from fossil fuels while the green, yellow, and pink/purple/red hydrogen are generated from water electrolysis. In addition, white hydrogen is produced as a byproduct of industrial processes.

Accordingly, brown hydrogen is a product of coal gasification, and black/gray hydrogen is a product of natural gas reforming. Both of them are related to high GHG footprints.<sup>30</sup> In turn, although blue and turquoise hydrogen also are derived from fossil sources, they are considered low-carbon emission if about 90% of the generated GHG is sequestered by carbon capture, and storage (CCS).<sup>28,31</sup> Indeed, if applying an efficient CCS step, blue hydrogen becomes sustainable, possibly achieving negative-carbon emissions.<sup>29</sup> Turquoise hydrogen is produced by natural gas pyrolysis, yielding solid carbon as byproduct, which can be repurposed in the industry sector.

Yellow hydrogen is produced by water electrolysis powered by grid electricity of a given country or region. Grid electricity may be variable (mixed-origin) energy, depending on the electric energy matrix considered. For instance, for a country which has a high share of

renewables (such as hydroelectric or solar power, among others) in their grid, in terms of carbon footprint, the yellow hydrogen generated may be considered "greener" than the yellow hydrogen generated from a grid electricity which is derived from other energy sources (i.e., thermoelectric). In turn, pink hydrogen is also produced by water electrolysis, but powered by nuclear energy. Since the current nuclear energy technology is based in nuclear fission of radioactive elements, it is not a carbon-related energy source. For this reason, even though there is a negative sense associated to nuclear power, mainly derived from the associated to long-lived radioactive waste and the Chernobyl (1986) and Fukushima (2006) accidents, nuclear power is considered a clean and sustainable way of producing hydrogen. Some advantages of using nuclear fuel are: (i) it is a kind of very dense energy, so it produces minimal waste;<sup>32</sup> and (ii) its GHG emission is virtually inexistent.<sup>31,33,34</sup> In terms of decarbonization and climate neutrality, nuclear-produced hydrogen is considered sustainable if the radioactive waste is disposed correctly (following the strictest international legislation). Indeed, in February 2022 the European Commission<sup>35-37</sup> has agreed with this argument although some critics have declared it as "greenwashing".38

From the color classification for hydrogen (Figure 3), probably the most confuse denomination is the one from the white hydrogen due to multiple concepts found in the literature. According to NACFE,<sup>24</sup> OceanBased Perpetual Energy,<sup>25</sup> and GEI,<sup>26</sup> the definition of white hydrogen is the one formed as byproduct of industrial processes. For instance, startups are developing a closed loop plastic depolymerization industrial process. This process yields a syngas.<sup>39</sup> This syngas can be transformed into a variety of substances, and among them, methane, and white hydrogen. This innovative route is environmentally beneficial in different ways: (*i*) since it is a closed-loop process,



Figure 3. Color spectrum classification for hydrogen gas according to its energy source, production route, and GHG footprint (adapted from NACFE,<sup>24</sup> OceanBased Perpetual Energy,<sup>25</sup> and GEI).<sup>26</sup>

virtually no emissions are released; (*ii*) it reutilizes endof-life plastic residues accumulated in the environment; and (*iii*) it generates methane and hydrogen which can be repurposed to generate energy in different ways. The hydrogen produced by the mentioned route is classified as white since it is an industrial byproduct. On the other hand, white hydrogen is also defined as "a naturally-occurring geological hydrogen found in underground deposits and created through fracking" by some other entities and organizations.<sup>40-42</sup> The search for viable strategies for storage of H<sub>2</sub> in underground deposits is still a challenge. However, considering fracking is an industrial process to exploit unconventional fossil fuels from shale formations, the first definition of white hydrogen is correctly applied for both cases.

#### 4. Regulation of the Green Hydrogen Segment

The transition from a carbon-based energy matrix to matrix-supported hydrogen energy from a renewable source brings a discussion of a regulatory framework to guarantee the sustainable character of these primary energy sources. In addition, it involves the inclusive participation of all regions of a country.

The design of the developmental model of this new era, with a focus on energy and socio-environmental sustainability, is under construction. It will demand from all of us (academia, governments, industry, and society) the elaboration of a regulatory framework that gives direction, pace, and long-term vision compatible with environmental, social, and governance (ESG) criteria, in a circular economy with conscientious consumption. In addition to the criteria described above, this new regulatory framework must consider the technical and safety peculiarities of this vector ( $H_2$ ) with its positive externalities and aspects to be mitigated, always with broad participation from organized society.

In global terms, this discussion demands each established form of government interacting with their regulatory agencies,<sup>43</sup> with the legislative houses, universities, research institutions, and representative associations of the industrial and commercial segments to give legitimacy to the new standards and ensure that they will be accepted. In Brazil, notably the regulatory agencies ANEEL (Brazilian Electric Energy Agency) and ANP (Brazilian Agency for Petroleum, Natural Gas and Biofuels) together with the other relevant actors (federal government, legislative representants, private sector, and research institutions) are central for those discussions.

It is immediately necessary to identify regulatory gaps that inhibit investment and rules that make it challenging to install plants that produce green hydrogen using the infrastructure available in the country (or even prevent their installation). The vision must be comprehensive regarding the green hydrogen production chain and its current and future uses to create an environment of greater legal security for investors in this new market.

Among the gaps that already exist, the lack of criteria for clean and renewable energy injected into the national interconnected system (SIN) can be removed from the same submarket, maintaining its original characteristics and giving the products derived from it all the attributes of sustainability, subsequently enabling the certification of a green product.<sup>44</sup>

The fiscal and tax aspects should deserve special attention, compatible with the effort to carry out an energy transition without losing sight of the fact that eventual trade barriers can strongly affect the current Brazilian export agenda, which is still largely carbonized. Encouraging policies for the decarbonization of our production has become urgent, in line with the expansion of green hydrogen production in Brazil.

# 5. Hydrogen Preparation in the Bench and Industrial Scales

Hydrogen preparation methods including low- to zerocarbon energy sources is gaining the interests of the energy sector. Worldwide, it has been achieved when the hydrogen production plant is linked with renewable or nuclear energy.<sup>20,27-30</sup> Yet, biological processes are proving to be promising alternatives for sustainable hydrogen production using renewable energy sources, especially concerning waste use and management.

Moreover, the so-called biohydrogen is produced from the conversion of water molecules and organic substrates into hydrogen, by the action of microorganisms, through the catalytic activity of two main enzymes, hydrogenase and nitrogenase.<sup>19</sup> The possibility to use waste resources such as wastewater significantly contributes to sustainable H<sub>2</sub> production. In addition to the use of low-cost substrates and energy sources, this route can contribute to the major environmental issue of waste management.<sup>19</sup> Although the most suitable energy sources for H<sub>2</sub> production are wind and solar energy, as they have been considered more suitable for this purpose, studies have been conducted regarding combining renewable energy sources (such as solar and geothermal).<sup>19</sup> In general, green H<sub>2</sub> can be produced from different energy sources and renewable raw materials.

In general lines, Table 1 presents the main green  $H_2$  production methods with their respective classifications.

Currently, more than 95% of H<sub>2</sub> is produced from fossil fuel thermochemical reformation, accounting for around 3% of global CO<sub>2</sub> emissions per year. But there are relatively unused technologies to produce clean hydrogen from water that show great promise in the near term.<sup>45</sup> These, so far, relatively small-scale hydrogen production technologies based on water splitting comprise different methods, such as electrolytic, thermochemical, photoelectrochemical, photocatalytic, and photobiological methods.46 Water is the most abundant hydrogen decarbonized source. However, extracting hydrogen from a very stable molecule demands a great amount of energy, since hydrogen and oxygen are strongly bonded to each other (O–H bond,  $\Delta H = 464 \text{ kJ mol}^{-1}$ ). Splitting water into  $H_2$  and  $O_2$  is an endergonic process (reaction 3), which means it is a thermodynamically nonspontaneous reaction where  $\Delta H^{\circ}$  (enthalpy) = 286 kJ mol<sup>-1</sup>,  $\Delta G^{\circ}$  (Gibbs free energy) = 237 kJ mol<sup>-1</sup>,  $E^{\circ}_{overall}$  (overall standard potential) = -1.23 V, and hv ( $\lambda \approx 1000$  nm).

Table 1. Classification of green H<sub>2</sub> production methods

$$H_2O_{(1)} \rightarrow H_{2(g)} + 1/2O_{2(g)}$$
 (3)

The primary energy source supplied to break the O-H bond will determine how clean the hydrogen produced by water splitting will be. Electrical, thermal, nuclear, or photonic energy can be used to generate hydrogen from water (equation 3).

#### 5.1. Electrochemical method

Electrolysis was first performed in 1802 by Sir Humphrey Davy, who noted that a galvanic cell could produce hydrogen and oxygen.<sup>47</sup> Many different electrolyzer designs were developed in the 1920s and 1930s.48 Nowadays, electrolysis is the most well-established technology for producing hydrogen from water. Water electrolysis involves the hydrogen (H<sub>2</sub>) evolution reaction on a cathode and the oxygen  $(O_2)$  evolution reaction on an anode driven by electrical energy in an electrolytic cell.

Type of energy used	H <sub>2</sub> product	ion method	Raw material
Electric	electr	olysis	water
Electric	plasma arc d	ecomposition	natural gas
	thermochem	ical processes	-
		H <sub>2</sub> S splitting	$H_2S$
	with catalysis	water splitting	water
Ch		biomass conversion	biomass
Thermal		water splitting	water
		gasification	biomass
	without catalysis	reform	biofuels
		H <sub>2</sub> S splitting	$H_2S$
	photovoltaic electrolysis		water
N1 / *	photoc	water	
Photonics	photoelect	water	
	biopho	water	
	dark fermentation		biomass
Biochemical	enzyme		water
	high temperat	water	
	hybrid thermoo	water	
Electric + thermal	catalytic term cracking of fossil fu	fossil fuel	
	coal gasification (with CO <sub>2</sub> capture and storage)		water
	fossil fu	fossil fuel	
Electrical + photonics +	photoelectrolysis		water
piochemistry + thermal	thermophil	biomass	
	biopho	biomass, water	
Photonics + biochemistry	photofer	biomass	
	artificial ph	biomass, water	

Source: adapted from Dincer<sup>31</sup> and El-Emam and Özcan.<sup>33</sup>

The half-reactions and respective standard potential ( $E^{\circ}$ ) at 25 °C and 1 atm in acid and alkaline electrolytes are written as follows (equations 4 to 7):

In acidic electrolyte

 $\begin{array}{ll} \mbox{Cathode: } 2H^{+}{}_{(aq)} + 2e^{-} \rightarrow H_{2(g)} & E^{\circ} = 0 \ V \ (4) \\ \mbox{Anode: } H_2 O_{(l)} \rightarrow 1/2 O_{2(g)} + 2H^{+}{}_{(aq)} + 2e^{-} & E^{\circ} = 1.23 \ V \ (5) \end{array}$ 

In alkaline electrolyte

Cathode:  $2H_2O_{(1)} + 2e^- \rightarrow H_{2(g)} + 2OH_{(aq)}^- E^\circ = -0.83 \text{ V} (6)$ Anode:  $2OH_{(aq)}^- \rightarrow O_{2(g)} + 2H_{(aq)}^+ + 2e^- \quad E^\circ = 0.40 \text{ V} (7)$ 

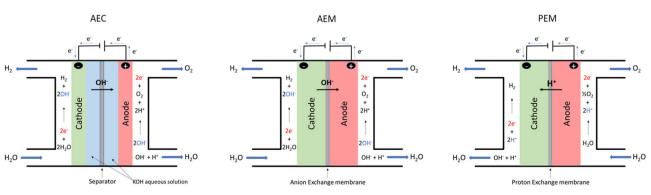
In both acidic and alkaline electrolytes, the overall reaction, and the theoretical decomposition voltage (1.23 V) are the same (equation 3). However, in practice, when the theoretical decomposition voltage is applied to the electrolytic cell, water electrolysis is kinetically reversible, and additional overpotentials ( $\eta$ ) are required to overcome the energy barrier for both cathode and anode reactions.<sup>49,50</sup> The magnitude of the overpotential is highly dependent on the cathode material and thus can be divided into three classes: (*i*) metals with high overpotential, such as Cd, Tl, Hg, Pb, Zn, Sn, among others; (*ii*) metals with medium overpotential, Fe, Co, Ni, Cu, Au, Ag, and W; and (*iii*) metals with low overpotential, Pt, and Pd.<sup>51</sup>

The first technology available on the market for water electrolysis was the alkaline electrolysis cell (AEC) because alkaline electrolytes are less corrosive than acidic ones (Figure 4). Presently, the most widely used cathode material in AECs is nickel or its alloys with molybdenum.<sup>50</sup> AEC technology is the most commercially established. However, the limited current densities (below 400 mA cm<sup>-2</sup>), low operating pressure, and low energy efficiency led to a new approach with the development of an anion exchange membrane (AEM) built of polymers with anionic conductivity (Figure 4).<sup>52</sup> With the same operating principles, proton exchange membrane (PEM) electrolysis was conceived by Grubb<sup>53</sup> in the 1950s and developed by General Electric in 1966, using proton conductor membranes (Figure 4).<sup>54</sup> PEM water electrolysis has significant advantages over AEC, such as high current density (above 2 A cm<sup>-2</sup>), high efficiency, and fast response. Even though PEM overcomes the drawbacks of alkaline water electrolysis, it is more expensive, mainly due to the high cost of the electrode materials based on platinum for the cathode and iridium for the anode (Figure 4).<sup>52</sup>

Besides AEC, AEM, and PEM technologies, solid oxide (SOC) electrolysis and microbial electrolysis (MEC) cells are also in development. The SOC cathode and anode are isolated by solid electrolyte and operate at high temperatures (600-1000 °C). In SOC, water is decomposed to H<sub>2</sub> and O<sup>2–</sup> on the cathode, and oxide ions are transported through the solid electrolyte to the anode, where they are oxidized to O<sub>2</sub>.<sup>50</sup> MEC can produce hydrogen gas from organic matter in wastewater using exoelectrogenic microorganisms on the anode.<sup>55</sup>

Although water electrolysis has been known for more than 200 years and is the most popular among all water-splitting methods, it still contributes to only 4% of the total hydrogen production worldwide because the production cost is much higher than that for reforming fossil fuels. So, extracting hydrogen from water at a large scale in a sustainable way is still a challenge for chemistry. Sustainable electrolysis based on solar and wind energy can produce hydrogen with high purity and is a green and straightforward process (Figure 4). Undoubtedly, using renewable energy sources to produce clean  $H_2$  with water electrolysis is the main path in the energy transition to the so-called hydrogen economy.

#### 5.2. Thermochemical method



The endothermic reaction of water splitting also can be driven by heat. However, for water splitting (equation 1) to become a spontaneous reaction, it is required to raise

Figure 4. Schematics of electrolytic cells main types, alkaline electrolysis cell (AEC), alkaline electrolysis cell with anion exchange membrane (AEM), electrolysis cell with proton exchange membrane (PEM).

the temperature to at least 2000 K (1 atm), when free energy variation is negative and temperatures up to 4260 K are necessary to obtain a 50% hydrogen yield.49 Moreover, at such temperatures, it is challenging to separate hydrogen and oxygen in time, which results in a mixed gas prone to explosion. The thermochemical cycle technology introduced by Funk and Reinstrom<sup>56</sup> in the 1960s is an alternative to the high temperatures required for water thermolysis.<sup>56,57</sup> The reaction temperature in thermochemical cycles for hydrogen production, around 1100 K, matches the high-temperature thermal energy provided by nuclear power plants or solar energy.<sup>58</sup> The thermochemical cycle process is still in the research stage, in which hydrogen and oxygen are indirectly obtained through water splitting through cyclic chemical reactions that require heat. Except for water, all the other chemicals in a thermochemical cycle can be continuously recycled through repetitive series of chemical reactions using intermediate reactions and substances recycled during the process.<sup>59</sup> Among the thermochemical methods for water splitting, the most studied are two-step and three-step cvcles.

In a two-step thermochemical cycle, a metal oxide  $(M_x O_y)$ acts as an intermediate medium for the decomposition of water. In the first step, the higher-valence metal oxide is initially thermally reduced to a lower-valence metal oxide in an endothermic process to produce oxygen, which requires temperatures higher than 1500 °C. In the second step, the lower-valence (or zero) metal oxide is oxidized in an exothermic process to produce hydrogen through water splitting, which generally requires temperatures lower than 1000 °C (Figure 5). The reduction and oxidation reactions are represented in equations 8 and 9, respectively.

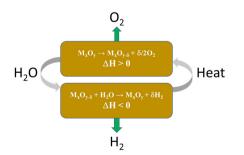


Figure 5. General scheme of a two-step thermochemical cycle.

Reduction:  $M_x O_y \rightarrow M_x O_{y-\delta} + \delta/2O_2$  (T > 1500 °C) (8) Oxidation:  $M_x O_{y-\delta} + \delta H_2 O \rightarrow M_x O_y + \delta H_2$  (T < 1000 °C) (9)

Several candidates have been proposed for use as redox material in the two-step thermochemical cycle for water splitting metal oxide based redox pair reactions, including ZnO/Zn, Fe<sub>3</sub>O<sub>4</sub>/Fe, SnO<sub>2</sub>/SnO, CeO<sub>2</sub>/Ce<sub>2</sub>O<sub>3</sub>, Mn<sub>2</sub>O<sub>3</sub>/MnO, Co<sub>3</sub>O<sub>4</sub>/CoO, CdO/Cd, and GeO<sub>2</sub>/GeO.<sup>57-59</sup>

A three-step thermochemical cycle can be derived from a two-step thermochemical cycle in which the highest temperature reaction is replaced by a two-step reaction process as follows:

$AB \rightarrow A + B$	(low temperature)	(10)
$H_2O + A \rightarrow 0.5 H_2 + AO$	(mild temperature)	(11)
$AO + B \rightarrow 0.5 O_2 + AB$	(high temperature)	(12)

Currently, many three-step thermochemical cycles are under research and development. Among them are the sulfuriodine (S-I), copper-chlorine (Cu-Cl), and magnesiumchlorine (Mg-Cl) cycles.<sup>60</sup> In the most advanced stage is the iodine-sulfur cycle, initially proposed in the 1970s by General Atomic.<sup>61</sup> Countries such as Japan, the USA, France, and China have conducted investigations of a scaled-up S-I thermochemical cycle. The results predict an efficiency of 52% when a high-temperature nuclear reactor is integrated with this cycle.<sup>57</sup> Figure 6 illustrates the main steps of the S-I thermochemical cycle, in which the maximum reaction temperature is 850 °C, compared with 530 °C in the Cu-Cl thermochemical cycle, but the latter involves an electrolysis step. The Mg-Cl thermochemical cycle is another lowtemperature cycle that operates at maximum temperatures within 450-550 °C.47 Cu-Cl, Mg-Cl, and S-I thermochemical cycles are considered more promising than others, but further research is needed to address the higher efficiency and lower cost to produce hydrogen on a large scale.

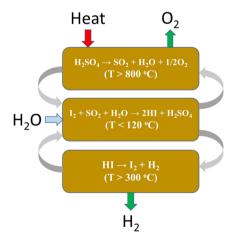


Figure 6. Scheme of a three-step S-I thermochemical cycle.

#### 5.3. Photocatalytic method

Artificial photosynthesis is considered ideal since this process can capture solar energy and directly convert it into strategic fuels such as hydrogen and non-fossil hydrocarbons.<sup>62</sup> Photocatalytic H<sub>2</sub> production is a form of artificial photosynthesis inspired by nature that is widely

exploited in the generation of  $H_2$  based on water splitting assisted by a semiconductor particle, which acts as an artificial leaf. The photoelectrolysis of water was first reported by Fujishima and Honda<sup>63</sup> in 1972 using TiO<sub>2</sub> (semiconductor electrode) connected to a platinum counterelectrode exposed to ultraviolet radiation. A semiconductor particle with a small amount of a noble metal, such as platinum, deposited on the surface is essentially a miniature photoelectrochemical cell; water is oxidized directly on the semiconductor surface and reduced on the noble metal surface (Figure 7).

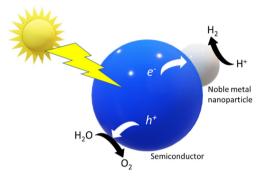


Figure 7. Schematic representation of photocatalytic water splitting on a semiconductor powder particle with co-catalyst (noble metal nanoparticle).

The decomposition of water molecules to produce hydrogen and oxygen is an uphill reaction  $(\Delta G^{\circ} = +238 \text{ kJ mol}^{-1}; E^{\circ}_{\text{overall}} = -1.23 \text{ V}; \text{ equation 3}), \text{ a}$ semiconductor can conduct it with suitable band potential and incident light with a wavelength shorter than 1000 nm (i.e., 1.23 eV ca. 1000 nm), the energy required to split water. In order to achieve the overall water splitting, the bottom of the semiconductor's conduction band must be located at a more negative potential than the reduction potential of H<sup>+</sup> to  $H_2$  (E° = 0 V vs. NHE (normal hydrogen electrode) at pH 0). On the other hand, the top of the valence band must be more positively positioned than the oxidation potential of H<sub>2</sub>O to  $O_2$  (E° = 1.23 V vs. NHE).<sup>64,65</sup> The energy required to split the water molecule matches the UV-visible-near-infrared (NIR) light found in sunlight, composed of 5% ultraviolet, 43% visible, and 52% infrared light.<sup>66</sup> The photocatalytic process allows water to be decomposed into oxygen and hydrogen at room temperature without the application of external voltage, according to the following equations:

$$\begin{split} & \text{Semiconductor} + h\nu ~(< 1,000 \text{ nm}) \rightarrow e^-_{CB} + h^+_{VB} \quad (13) \\ & \text{H}_2\text{O} + 2 ~h^+_{VB} \rightarrow {}^1\!/_2\text{O}_2 + 2\text{H}^+ ~(\text{at semiconductor surface}) \end{split}$$

$$E^{\circ} = 1.23 V (14)$$

 $2H^+ + 2 e_{CB}^- \rightarrow H_2$  (at Pt nanoparticle or other noble metal)  $E^\circ = 0 V (15)$  The overall reaction is:  $H_2O + hv (< 1,000 \text{ nm}) \rightarrow H_2 + \frac{1}{2}O_2$  E° = -1.23 V (16)

Thus, water splitting using particulate photocatalysts is a possible mean of achieving solar hydrogen production. On the other hand, the complete oxidation of an organic compound to  $CO_2$  and  $H_2O$  in the presence of oxygen is a down-hill reaction ( $\Delta G < 0$ ). However, the free energies of the reforming reaction can be positive, as is the case of reforming glycerol and ethanol (4 and 97 kJ mol<sup>-1</sup>, respectively). Such reactions, and the reforming reaction of other biomass derivatives, can also be induced by photons using semiconductor particles irradiated with ultraviolet or visible light. The combination of water photolysis and photodecomposition reactions of organic compounds in a photocatalytic cell under anaerobic conditions leads to H<sub>2</sub> and CO<sub>2</sub> production.<sup>65</sup> Several studies demonstrate that it is possible to obtain H<sub>2</sub> from the photocatalytic reforming of an aqueous solution of biomass derivatives under ambient conditions.<sup>65,67,68</sup> In addition to biomass derivatives, it is also possible to use wastewater with a high organic matter content and reduced sulfur compounds as sacrificial agents (hole scavengers).68-71 Hole scavengers increase the halflife of electrons in the conduction band, increasing the efficiency of photocatalytic hydrogen production.

A wide variety of photocatalysts semiconductor has been investigated so far, such as chalcogenides (ZnS, CdS, CdSe,  $MoS_2$ ),<sup>72-75</sup> metal oxides (TiO<sub>2</sub>,  $SnO_2$ , BiTaO<sub>4</sub>, ZnO, LaFeO<sub>3</sub>, ZrO<sub>2</sub>),<sup>76-79</sup> carbonaceous materials (g-C<sub>3</sub>N<sub>4</sub>),<sup>80,81</sup> solid solutions (Cd<sub>x</sub>Zn<sub>(1-x)</sub>S<sub>y</sub>Se<sub>(1-y)</sub>)<sup>81</sup> and metal-doped semiconductors (SrTiO<sub>3</sub>:Al, Cd-SnO<sub>2</sub>/CdO/CdS).<sup>68,69</sup> The best choice to produce photocatalysts for water splitting is not to use toxic chemical methods or metals, so the hydrogen produced will, in fact, be green.

Several methods have been proposed and applied for hydrogen production, as mentioned. Recently, studies<sup>82,83</sup> have highlighted the possibility of  $H_2$  production via the photocatalytic route from glycerol, a byproduct of biodiesel production.

#### 5.4. Gray, blue, and green hydrogen

As presented in Figure 8, according to CertifHy, one possible certification for hydrogen production,<sup>18</sup> blue H<sub>2</sub>, is produced by non-renewable raw materials and energy (e.g., NG) and whose CO<sub>2</sub> emissions are below 36.4 g CO<sub>2</sub> eq MJ<sup>-1</sup> H<sub>2</sub>. Interestingly, in Figure 8 it is presented that by replacing gray hydrogen by blue hydrogen, there is an estimative of 60% reduction in the GHG emissions, with a low-carbon threshold value of 36.4 g CO<sub>2</sub> eq MJ<sup>-1</sup> H<sub>2</sub> has been proposed by some experts

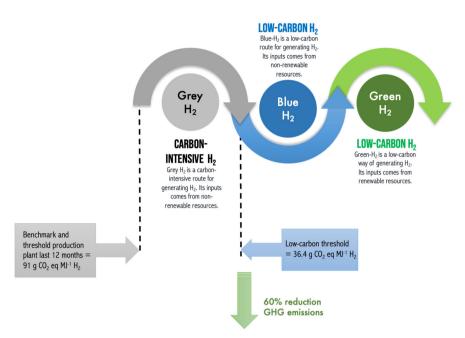


Figure 8. Categorization of hydrogen according to its source of energy and emission intensity (adapted from Velazquez and Dodds).<sup>20</sup>

as a "quantitative criteria" to a given hydrogen production route to be classified as a "low-carbon" technology.<sup>20,34</sup>

The production of green hydrogen in the short and medium-term has been debated, and many companies favor its use for several reasons. Initially, it was argued that the high cost and lack of standardization and definitions regarding the demand price limited the end-use sectors where  $H_2$  can be more impactful. Without the necessary demand, investments in new or upgraded production lines and distribution networks, and new storage infrastructure, become unjustified.<sup>20</sup>

International consortia such as the Hydrogen Council<sup>84</sup> and industries, and intergovernmental strategies such as the European Union Hydrogen Backbone Project, have already started investment actions to transform the hydrogen economy. Each believes that this transformation should occur gradually in the order: gray  $\rightarrow$  blue  $\rightarrow$  green (Figure 8). This strategy has three limitations that can be overcome with continued use of blue H<sub>2</sub>: (*i*) the availability of resources varies geographically; (*ii*) there are energy inefficiencies in the electrolysis process; (*iii*) the H<sub>2</sub> supply is intermittent due to the constant demand for use of the product.

Furthermore, the production of  $H_2$  requires an abundant amount of low-cost water or simple hydrocarbons (preferably methane). Green  $H_2$  consumes at least 9 kg of water *per* kg of  $H_2$ , while gray and blue  $H_2$  require half this amount (when produced by steam reforming methane with a gas-water exchange reaction). As already discussed, water is a limited resource in many regions, with uses in several sectors, such as energy, agriculture, and sanitation. In many regions, the scarcity of this resource does not allow for the production necessary to meet local demand. In addition to the higher water consumption, green  $H_2$ requires approximately 11 times more energy *per* unit of  $H_2$  produced when compared with non-renewable routes (before carbon capture), which need to be cheap.<sup>85-87</sup>

Greening the global  $H_2$  supply would require approximately 3.90 TWh of electricity annually, representing 60% more than the combined energy generated globally by wind and solar photovoltaics in 2020 (2.44 TWh).<sup>86</sup>

Currently, electrolyzers can only reach the competitive limit of USD 2 kg<sup>-1</sup> when operating on "free" electricity 30% of the time or more, dramatically limiting the supply of H<sub>2</sub>. In 2020, without the necessary demand, 1.6 TWh of renewable energy had to be wasted by the California Independent System Operator (CAISO), an amount corresponding to 28.9 kt H<sub>2</sub>. However, CAISO data show that only 50 MW electrolyzers could achieve a capacity factor of 30% of the wasted energy, enough to produce only 451 t of H<sub>2</sub>.<sup>86</sup>

While  $H_2$  is seen as an alternative to reduce the waste of excess renewable energy (for more information, read about renewable curtailment), converting the excess energy into  $H_2$  may subsequently reflect losses of up to 70% in turbines or fuel cells (energy  $\rightarrow$  gas  $\rightarrow$  energy).

The simplest solution to avoid wasting energy would be to increase demand. The problem lies in a business model that focuses on the worldwide use of electrolyzers, whose production cost is not yet appealing for industries to start buying energy to produce green  $H_2$  continuously, thus causing intermittent production. On the other hand, blue  $H_2$  is not associated with the electricity supply network, has a low cost, and can be continuously produced, as NG is also continuously produced in several locations.<sup>88</sup>

In summary, the main purpose of using  $H_2$  is to decarbonize the economy, and it makes sense to use the  $H_2$  that offers the most significant environmental benefit. However, there are cases where the use of blue  $H_2$  is more appropriate. For instance, if a natural gas plant has access to the entire transport infrastructure, it makes sense to use this  $H_2$ , contributing to emission reductions with a carbon capture process. Regardless of whether  $H_2$  is green or blue, caution must be exercised when embarking on projects aimed at building new transport networks or  $H_2$  plants based on non-renewable sources, due to the high construction cost of new infrastructure and the long-time horizon of these projects. It is necessary to include in the equation whether the option for blue  $H_2$  with carbon capture will justify the investment in the long term.<sup>88</sup>

#### 5.5. Biohydrogen

The use of a wide variety of biologically available raw materials contributes to improvements in the energy and socioeconomic sphere of developing countries, such as Brazil.

The  $H_2$  production can take place with virtually any raw biomaterial. In Brazil, due to its wide availability, ease of production, operation, and high conversion to  $H_2$ , ethanol has been the most promising raw biomaterial. Table 2 presents the top ten ethanol producers in the world.

The production of pure  $H_2$  (99.99 vol%) has been shown to be an interesting alternative through the introduction of ethanol pre-treatment and pre-reformation to the reforming methane steam process. This route can be intensified by including palladium (Pd) membranes, which are selective to  $H_2$ , as already reported in the literature.<sup>89</sup> It has also proved to be a competitive route as the carbon market consolidates and membrane costs decrease.

Country	Production in 2016 / (x $10^9$ L)
USA	57730
Brazil	27616
Europe	5213
China	3199
Canada	1651
Thailand	1219
Argentina	1113
India	852
Rest of the world	1855

Source: adapted from Mosca.89

biotechnological processes for  $H_2$  production, also known as dark fermentation, it is the most robust process, as it can convert all types of biomass, including food and agricultural waste, sewage sludge, and distillery waste, among others, into biogas that contains CH<sub>4</sub> and H<sub>2</sub>.<sup>93</sup>

The AD process does not require sunlight, requires moderate process conditions, and has lower energy demands. Furthermore, this process' hydrogen yield and hydrogen production rate are more attractive than other processes.<sup>94</sup> A complete review of AD applied to biogas production covered all aspects, such as factors affecting efficiency (temperature, pH, C/N ratio, organic loading rate (OLR), and retention time), accelerators (green biomass, pure biological culture, and inorganic additives), reactors (conventional anaerobic reactors, sludge retention reactors, and anaerobic membrane reactors), and biogas processes.<sup>95</sup>

#### 6. Hydrogen Storage

Storage of chemical energy (including  $H_2$ ) represents the only technically feasible and scalable approach to interseason storage of renewable energy, but this only makes sense if the renewable energy supply exceeds 70% of demand. Thus, it is unlikely that the excess supply of renewable energy will somehow accelerate the use of green  $H_2$  in the short term.<sup>96</sup>

There are different ways of storing H<sub>2</sub>: compressed hydrogen gas reservoirs, liquid hydrogen reservoirs, metal hydrides, carbon adsorption, and microspheres. Compressed hydrogen gas reservoirs are the most commonly used for high-pressure gas storage. Most vehicles powered by fuel cells use this form of hydrogen storage in cylinders, similar to those used with compressed natural gas.<sup>97,98</sup>

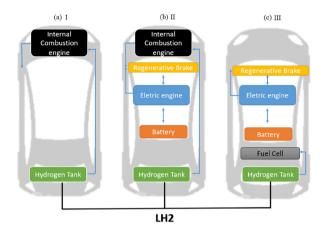
High-pressure cylinders typically store hydrogen at a pressure of 3600 psi (250 bar), but some cylinders can handle 5000 psi (350 bar). However, there has been the development of new materials in order to increase the storage capacity, and consequently the pressure, so that explosions do not occur.<sup>99</sup> Currently, cylinders are made with thin plates using highly resistant materials with excellent durability. In general, these are classified into four types, according to the material used: type 1, made entirely of aluminum or steel; type 2, made with a thin layer of aluminum or steel surrounded by another composite, usually carbon fibers, in a circular shape; type 3, made with a thin layer of steel or aluminum fully enveloped by other compounds such as carbon fibers; and type 4, made with a layer of tough plastic-wrapped in another tough compound. Table 3 presents some examples of applications of the different types of storage that can be used for hydrogen. The use of cylinders is indicated for hydrogen storage at small and medium scale. At larger scales, hydrogen can be stored cryogenically as a liquid and in pipes or porous storage underground, as an underground geological method (most economical),<sup>103</sup> or in interactions between hydrogen and hydrocarbons dissolved in reservoir rocks through microbial metabolism, for example.<sup>104</sup>

Underground storage is possible in different types of reservoirs, but what is more viable are salt caves, which are also used for storing fossil gases. This type of storage is best suited for large volumes and long periods (weeks or seasons), and it has low operating pressure (50-250 bar). Caves of this type are found worldwide with different levels of storage ability. Although they are found in the Asia Pacific, South America, Southern Europe, and the west coast of North America, only the US and UK use this type of cave to store  $H_{2}$ .<sup>100</sup>

In terms of technology, some research aims to develop new materials that can be used in the  $H_2$  storage process, such as  $H_2$  adsorption using carbon nanostructures.<sup>105</sup> One nanostructure that has been heavily investigated is graphenebased.<sup>106,107</sup> The use of this material can significantly increase storage efficiency, offering high stability.

Table 3. Overview of hydrogen storage types and their peculiarities

Hydrogen storage in vehicles can be done in two forms: liquid and gaseous hydrogen fuels. Figure 9 presents hydrogen-based systems in vehicles.



**Figure 9.** Systems of (a) internal combustion engine vehicle; (b) hybrid electric vehicle; (c) fuel cell vehicle. LH2: liquid hydrogen (adapted from Ugurlu and Oztuna).<sup>108</sup>

### 7. Hydrogen Transport

The energy sector has extensive experience with transporting gases over long distances. However,  $H_2$  has additional challenges due to its physical properties. Despite

Reference	Scale	Type of storage	Type of tank	Requirements	Note
97,98	small	board vehicles	2, 3 or 4	5-10 kg compressed gas at 350-950 bar	high pressures require tanks to be reinforced with carbon fibers or pre-stressed concrete
100	small	buffer hydrogen	2 or 4	100 kg	_
91,101	small	tube trailers for hydrogen delivery to refueling stations	4	1000 kg at 540 bar	_
100	medium	spherical vessels or underground pipe facilities	_	ca. 20 bar	protection from adverse weather conditions and no requirement for shaft structures
93,102		cryogenically as a liquid	spherical tanks	LH2 at 20 K	hydrogen liquefaction process requires very high energy and is costly
	large			two 3200-m <sup>3</sup> spheres, 21.3 m in diameter, each capable of storing 230 t of LH2	largest LH2 storage facility at NASA's Kennedy Space Center
100	large	underground pipes	type-1, API 5L X52 pipes	< 20 t H <sub>2</sub>	more economical than geological caverns but estimated capital cost is high
100	large	underground lined rock caverns	_	> 750 t useable H <sub>2</sub> requires multiple caverns	installed capital cost of lined rock caverns decreases with increased H <sub>2</sub> storage
100	large	underground salt caverns	_	50-250 bar	installed capital cost of salt caverns decreases with increased $H_2$ storage
					salt caverns are more economical than lined rock caverns

transport. Currently, the solutions for  $H_2$  transport are compression, liquefaction, use of liquid organic hydrogen carriers (LOHCs), or conversion to ammonia. Each of these solutions increases the energy density by volume.

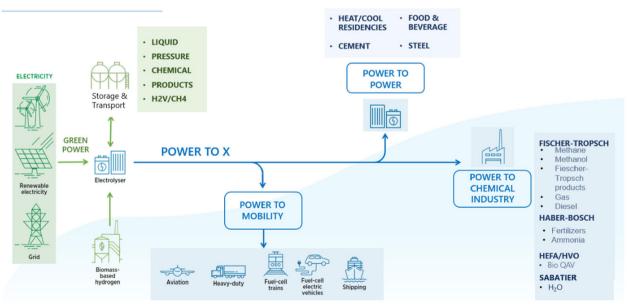
Compressed  $H_2$  can be transported by truck or gas cylinders with 200 to 700 bar pressures. However, this modality is only viable for short distances (a few hundred kilometers) and reduced volumes. For long distances,  $H_2$  is usually transported in its liquid form, and the liquefaction process requires cooling it to a temperature of -253 °C or lower. Up to 3500 kg of  $H_2$  can be transported by truck.<sup>109</sup> However, as the distance increases, the trucks become a less viable option.

For longer distances, where it is unfeasible to use trucks for transport, compressed  $H_2$  pipes are used, thus increasing the volume transported to thousands of tons *per* day. The  $H_2$ distribution network is still short (approximately 5000 km) compared with natural gas (3 million km) in Asia, Europe, and North America. An alternative is to inject green  $H_2$  into natural gas lines, but it requires replacing valves, regulators, compressors, and measuring devices. In some cases, complete replacement of piping is necessary. Pipes can also transport ammonia, and some are already in operation. An example is the Togliatti-Odessa pipeline in Russia, with 2700 km.<sup>110</sup> Another modality is to transport  $H_2$  via ships. This option favors the transport of liquid  $H_2$ , ammonia, LOHC, methanol, and synthetic liquids. The Japanese government has started feasibility studies for these options.

#### 8. Uses of Hydrogen

In terms of renewable H<sub>2</sub> applications, its energy conversion can be highlighted in different types of energy such as power-to-X (P2X), power-to-power (P2P), power-to-chemical, and power-to-mining. The process of converting energy generated from solar (photovoltaic) and wind sources into different types of energy for use in various sectors of the economy, or even to be reconverted into energy, has the potential to increase the flexibility of the electricity grid significantly. Optional locations can be built to place temporary surplus energy by displacing fossil fuel energy sources, contributing to net-zero carbon emissions.<sup>111</sup> Green H<sub>2</sub>, produced by electrolysis from renewable energy sources, appears to be a relevant alternative to obtain much-needed carbon neutrality in various sectors of the economy, such as the transport, chemical, and general industries. A representation of the possible applications of H<sub>2</sub> produced by electrolysis from renewable energy sources is presented in Figure 10.

In the P2P application, producing  $H_2$  by electrolysis from renewable energy sources and storing and reconverting hydrogen into electricity by fuel cells or gas turbines are promising processes for applications outside of the grid, in remote locations or rural communities, or as a power



# FLOW OF APPLICATIONS

Figure 10. Possible applications of green hydrogen (adapted from IRENA).<sup>112</sup>

reserve. It is not yet a competitive process for connection to the grid.<sup>113</sup> This is due to the low efficiency of the entire system, as it currently varies in the range of 30 to 40%.<sup>114</sup> In this case, underground storage in salt caves, aquifers, or depleted oil and gas fields is mentioned as the most economical way to store large volumes of hydrogen.<sup>115</sup> Another possibility is the use of combined H<sub>2</sub> storage to compensate for the variations in electrical energy produced by wind and photovoltaic generators, minimizing the use of thermal generating plants, which use fossil fuels. It could also be an alternative to reduce the adverse effects caused by the uncertainty of climate forecasts regarding hydroelectric plants.

Globally, the industry already produces and uses  $H_2$  in a variety of catalysts and catalytic processes, ranging from the synthesis of ammonia to asymmetric hydrogenation processes for pharmaceuticals.<sup>16</sup>

The largest share of  $H_2$  demand is from the chemical and refining sectors, and steam methane reforming is the principal option, although coal gasification is also used for metal and petrochemical production. Other industrial sectors also use H<sub>2</sub>, but their cumulative share of global demand is small, just 1%,<sup>116</sup> and include the manufacturing of glass, food products (hydrogenation of fats), bulk and specialty chemicals, and semiconductors, the cooling of large stationary electrical generators, the production of propellant fuel for aerospace vehicles, and others. Hydrogen produced by electrolysis can be mainly used as a raw material in industrial processes such as the following: (i) chemical: ammonia (Haber-Bosch process), methanol, and urea (with carbon capture, use and/or storage (CCUS)); Fischer-Tropsch products such as light/heavy naphtha, kerosene, gas, diesel, and others (with CCUS); polymers, and resins are relevant markets for industrial hydrogen;<sup>117</sup> (ii) refining: hydrogen is used for hydrocracking and hydrotreating processes (removal of sulfur from fuels). Refineries represent very important consumers of industrial hydrogen; (iii) HEFA/HVO process: hydrogen is used in hydrotreating vegetable oil (HVO), commonly referred to as renewable diesel, and in hydroprocessed esters and fatty acids (HEFAs). Hydroprocessing of oils and fats is an alternative to esterification to produce diesel from biomass. The HVO/HEFA process produces straight chain paraffinic hydrocarbons free of aromatics, oxygen, and sulfur and has high cetane numbers. HEFAs can typically be used in all diesel engines as aviation bio-jet fuel.118,119

As a permanent material that can be continuously recycled, steel is a fundamental material for industry and society in general. Its production has been growing substantially, reaching 1.9 billion tons in 2020 (Figure 11).<sup>111</sup>

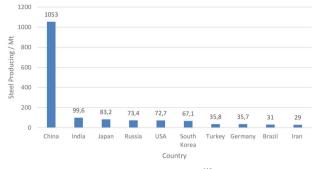


Figure 11. Steel-producing countries in 2020.<sup>110</sup>

The steel industry is heavily dependent on coal and accounts for approximately 8% of global  $CO_2$  emissions.<sup>120,121</sup> With increasing pressure on the carbon-intensive mining industry to reduce emissions, the world's leading players are working hard to decarbonize the sector. Several options are being considered for the decarbonization processe: increasing the efficiency of current production processes, recycling steel, using carbon capture and storage, and using hydrogen. Regarding the last option, H<sub>2</sub> can reduce emissions in the steel production process to participate in the decarbonization process in two ways: using it as an auxiliary reducing agent in the production process called the basic oxygen furnace route in a blast furnace (BF-BOF) or as an agent for reducing iron in the process known as direct iron reduction (DRI or H2-DRI).<sup>122</sup>

Ito *et al.*<sup>120</sup> evaluated the situation in the steel industry and examined the possible technologies that could be used to achieve carbon neutrality. Most steel production is carried out by the primary route, in which the iron ore is processed to obtain a sintered material or iron pellets, which are subsequently melted in a blast furnace with coke to make pig iron and then processed in a basic oxygen furnace to produce steel. The remaining steel production comes from the secondary route by heating scrap metal in an electric arc furnace. Processes in the primary route emit mainly direct greenhouse gases, and those in the secondary route emit mainly indirect greenhouse gases, which vary depending on the electricity mix used in the electric arc furnace.

Carbon capture, use, and storage (CCUS) is a method to capture  $CO_2$  emissions and either process them for further utilization as fuel or store them in geological formations such as exhausted undersea gas reservoirs. CCUS alone cannot achieve carbon neutrality, but it could mitigate emissions into the atmosphere.

The second kind of potential technology involves replacing coke or natural gas with alternative reductants of iron ore, including hydrogen and direct electric current. The advantage is that this can probably make steel production fully green. However, developing these technologies will require much more time and money than what is required for CCUS.

The method of direct hydrogen reduction of iron uses the element to reduce iron ore in a shaft furnace or a fluidized bed reactor. The shaft furnace still has an inconvenience: it requires iron ore pellets, and the process to produce them can cause significant emissions depending on the heat source of the pellet plant. A great amount of hydrogen is also required for both reactors, requiring a large amount of electrolyzers. In the case of the fluidized bed reactor, the use of iron fines removes the need to pelletize, cutting down the  $CO_2$  emitted during this process. Additionally, it can reach higher levels of metallization. On the other hand, fluidized bed reactors in steelmaking are less developed than shaft furnaces and require a larger investment.

Some other processes are already in development, producing carbon-neutral steel, such as biomass-based ironmaking with CCUS, suspension ironmaking, plasma direct steel production, and electrolytic processes. These last three technologies are at the early stages of development. Their technical and economic viability in large-scale production must be proved, and there is a high degree of uncertainty over their industrial utilization.

Hydrogen-based reduction technologies are more developed and have lower technological risks, but there is no sufficiently large-scale hydrogen electrolyzer available, a prerequisite to produce sufficient green  $H_2$  for the reduction process. Furthermore, these energy sources are still costly, and the whole process is not competitive compared with the coking process. Much time and great effort in research and development are still needed to reach competitiveness for these new direct reduction processes.

One of the mechanisms still underway for energy conversion systems for thermal use for heating or its generation comes from combustion. Fossil fuels are still used in liquid, solid or gaseous form, including hydrogen via unsustainable routes (gray  $H_2$ ).

By looking ahead to the following decades, combustion will still be used in energy conversion, and given the decarbonization in progress, the use of green H<sub>2</sub> should be considered, especially as an energy source in the chemical industry. Recently, research has been carried out (2018-2021) regarding using hydrogen in combustion, considering its importance for the H<sub>2</sub> economy that is expected to develop. The possibility of its use in thermoelectric plants, chemical processes (such as ammonia and green cement production), and the production of fuels (e-fuels) for vehicles and heavy transport opens up an important field of research.

The combustion of green  $H_2$  follows some of the main routes as the origin of its formation: mixed with CO and fractions of biomass gasification (syngas), as a result of water together with oxygen electrolysis, from the reform or biotechnological processes of biogas, and from the combustion of products formed from green  $H_2$ , such as green ammonia.

Along these lines, work was carried out to evaluate the energy and environmental impacts, flame structure and stability, and association with modern techniques used in combustion. Studies<sup>110,123-133</sup> have analyzed the influence of parameters on the characteristics of hydrogen flames or mixtures of hydrogen with other fuels, evaluating their stability and efficiency. The flame flow aspects of  $CH_4/H_2$  mixtures with the rotational flow were evaluated, verifying the velocity stability characteristics in the studied mixtures.126 The curvature in the flow for flame development and its propagation were investigated to understand better joint combustion between H<sub>2</sub> and NH<sub>3</sub>.<sup>110</sup> Flame velocity and mass diffusion aspects as well as propagation stability were studied in the combustion of a mixture of  $CH_4$ ,  $H_2$ , and air, allowing a better understanding under the evaluated conditions.130

A modern technique called low-oxygen dilution (moderate or intense low oxygen dilution, MILD) combustion was analyzed with several mixtures of  $CH_4$  and  $H_2$ , evaluating aspects of  $NO_x$  emissions and their routes, supporting the environmental analysis of associations of modern techniques for the combustion of  $H_2$ .<sup>125</sup>

Combustion propagation studies evaluating the velocity uncertainty of hydrogen flame were developed, allowing a better understanding of the operation under specific conditions of feeding gases to the burning.<sup>131</sup>

Stabilization of rotational flows, very common in industrial combustion equipment, was analyzed in synthetic natural gas flames mixed with  $H_2$ , evaluating aspects of flame velocity,  $NO_x$  formation, and combustion stability.<sup>110</sup>

Studies with ammonia and dimethyl ether (DME) as e-fuels for energy applications have been an important research area. Experimental and numerical studies were better carried out to understand combustion and its energetic and emission aspects.<sup>131,133-139</sup>

The use of polyoxymethylene dimethyl ether (OMEn), a promising e-fuel, was studied for possible applications in engines.<sup>135</sup> The flame structure and CO and NO<sub>x</sub> emissions were evaluated for its use as a possible fuel for the green  $H_2$  chain.

The combustion of ammonia,  $CH_4$ , and  $H_2$  mixture was investigated through experimental and numerical studies. The stability of flames with swirling flow with the addition of ammonia under different conditions and the emissions of NO<sub>x</sub> and CO were evaluated.<sup>137</sup>

The combustion of e-fuel oxymethylene ether 1 (OME1) and its blends with *n*-dodecane was also studied,  $^{138}$ 

evaluating the performance in engines. The process of ignition and soot formation was analyzed, verifying the fundamental characteristics for possible expansion of its use with the decarbonization process.

Turbulent ammonia flames were evaluated using the oxygen-enriched combustion technique at high pressures. Turbulence effects on flame stability and propagation velocity and the comparative influence of turbulence and reaction effects were evaluated.<sup>139</sup> This line of study supports the possibility of developing combustion equipment for the industrial use of ammonia coming from the green  $H_2$  chain.

With the same objective, studies of syngas and biogas combustion, either enriched with  $H_2$  or not, are being carried out to understand better combustion and possible applications in energy production and industrial thermal applications.<sup>110,138,140-142</sup>

A review<sup>140</sup> of the fundamental characteristics of syngas combustion was conducted, identifying important points of stability and efficiency of syngas combustion and indicating gaps in the development of combustion devices for better industrial use of this fuel, which will play an essential role in the green  $H_2$  chain.

Comparative studies of gas turbines between natural gas and biogas were carried out. The influence of swirling flow, combustion efficiency, and CO and NO<sub>x</sub> emissions were analyzed.<sup>141</sup>

Syngas flames were analyzed under the conditions of the modern oxy-fuel combustion technique, evaluating combustion stability and emissions and verifying the environmental behavior of the syngas burner operation.<sup>138</sup>

Turbulent syngas flames were also studied.<sup>110</sup> The influence of the equivalent ratio and turbulence intensity on the flame stability and velocity were analyzed, supporting the research on turbulent syngas combustion and its operating conditions for further industrial applications.

By presenting these recent studies, a vital interest of the academic community in the role of combustion in the green  $H_2$  chain is identified. Therefore, important possibilities open up for a better understanding of the benefits and impacts of this chain with the technological route of combustion.

Due to the properties highlighted above,  $H_2$  was chosen as one of the alternatives for the main automotive industry sources in relation to the transition from electric vehicles to fuel cells. Although many power systems have been implemented in electrical system vehicles, the hydrogenbased energy system is favored by consumers. This is because it offers many advantages, as saving excellent efficiency and being environmentally friendly. Although  $H_2$  does not emit any dangerous by-products during combustion, some points still need to be considered in its production and storage, as it is highly reactive in the presence of oxygen, which can lead to explosive action. Therefore,  $H_2$  sensors must be attached to vehicles to detect any hydrogen leakage that might happen.<sup>143,144</sup> Internal combustion engines accompanied by hydrogen can also be seen in the automotive market.<sup>14</sup>

In-vehicle systems that use  $H_2$  (Figure 9), the pressure produced by the combustion of the  $H_2$  pushes down the pistons in the cylinders of the internal combustion engine (system I, Figure 9a). In hybrid vehicles (system II, Figure 9b), hydrogen is the combustion engine fuel responsible for rotating the wheels, which works as an energy source to charge the vehicle's battery. Unlike previous vehicles, fuel cell vehicles (system III, Figure 9c) do not have internal combustion engines. They are powered by hydrogen through fuel cells that create electricity for the battery. Based on the three types of vehicles with a hydrogen engine, system III has the lowest emissions of volatile organic compounds, followed by II and I.<sup>145</sup>

#### 9. Economic and Environmental Impacts

Cost reduction and improvements in novel technologies encourage companies and governments to invest time and financial resources in new regulations, policies, and alternatives to decarbonize industries, especially the transport and heating sectors and most society's activities.

One possible solution to reach this goal is to use  $H_2$  as one of the leading energy vectors, especially green and clean  $H_2$ , when it comes from clean energy sources such as solar, wind, and hydroelectric power. Although currently there are many established ways to produce hydrogen, none of them can help to achieve the goals of the Paris Agreement to 2030 and 2050. In addition, it is estimated that up to 2020, the industry sector demand for hydrogen was 51 Mt, with chemical production consuming ca. 46 Mt, attesting to the importance of the hydrogen market and this activity worldwide.<sup>132</sup> To understand the importance, 90% of all hydrogen produced is directed to industrial use, especially ammonia, methanol, and steel plants.<sup>124</sup>

For this reason, the implementation of a production chain based on green  $H_2$  has brought about relevant discussions among governments to define strategic plans for the sector. In this context, both the economic aspects of the benefits and the bottlenecks in the chain and the environmental aspects associated with decarbonization have been discussed in the literature. Recent works<sup>88,146-159</sup> have discussed green  $H_2$  in several countries and the value chain. On the other hand, the implementation of green hydrogen production has been researched based on the potential of generating renewable energy, verifying the application of this new energy source for the decarbonization of the transport and industrial sectors.<sup>88,146-149,153,155,157,159</sup>

The use of hydroelectric energy and its expansion for the production of green hydrogen and the replacement of fossil fuels, and its impact on decarbonization, was studied in Nepal.<sup>149</sup> In Pakistan, a study<sup>148</sup> was carried out on implementing the green hydrogen economy using solar energy, biomass, and municipal solid waste as sources, supporting the country's decarbonization and enabling it to be a global supplier. The formation of an e-fuel production chain between countries was also studied,<sup>88</sup> with the connection of renewable generation in Iceland (via geothermal energy and hydropower) and the surplus of renewable energy production in Germany.

Studies have also evaluated the prospects of, and obstacles to, green  $H_2$  chain deployment. For example, in Russia, studies<sup>146,153</sup> identified the potential for generating renewable energy and producing green hydrogen and the bottlenecks and analyzed the costs and production payback. A similar study<sup>156</sup> was carried out in the Philippines, verifying the possibility of hydrogen production and how the country can participate in the decarbonization of the economy. The implementation of green  $H_2$  production sites and production capacity in different regions of Uzbekistan was analyzed, using a hierarchical methodology multicriteria decision-making (MCDM) method in addition to financial feasibility analysis.<sup>155</sup>

In Brazil, the pros and cons and economic feasibility of producing green  $H_2$  were studied based on the surplus production of hydroelectric and wind energy, identifying the possibility of production at costs comparable with the current production of gray hydrogen.<sup>147,157</sup>

Studies on the implementation of green  $H_2$  production and its value chain have begun to be intensely discussed in the literature. However, there is a need for further studies, including analyses of more consolidated data on production prices, coupling of production chains and uses, and regulation of the sector.

Projects related to green  $H_2$  production are still expensive compared with those using fossil fuels. According to the International Energy Agency (IEA),<sup>160</sup> green  $H_2$  from wind energy costs between USD 4-10 kg<sup>-1</sup> and USD 7-17 kg<sup>-1</sup> when solar energy is used, while gray  $H_2$  produced from fossil fuels costs USD 1-2.50 kg<sup>-1</sup>. However, the production of gray  $H_2$  generates close to 9.5 kg CO<sub>2</sub> kg<sup>-1</sup> H<sub>2</sub>. For this reason, the carbon market becomes an ally for projects involving green  $H_2$  to become economically viable.<sup>161</sup>

The current domestic market demand for green  $H_2$  is focused on industrial use, especially when safety issues are considered. The industry currently has better resources to deal with this type of gas. Furthermore, it can reduce GHG emissions by replacing gray  $H_2$  with the green one. For this reason, in the short term, most projects should be aimed at the needs of industry and foreign markets. Sectors such as heavy road transport, naval, aviation, chemical, cement, and steel, when combined, account for 30% of global GHG emissions and involve a complicated electrical transition. Despite the emissions, each sector has or will have a continuous demand for  $H_2$ . This would reduce the associated renewable energy waste due to prolonged storage based on a possible imbalance in supply/demand.

The realization of the green H<sub>2</sub> economy also depends on advances in technology such as electrolyzers. The installed capacity of electrolyzers is currently around 200 MW, still, far from the capacity required for the desired consumption of green H<sub>2</sub>.<sup>109</sup> However, this capacity is expected to increase considerably as new electrolyzer projects are launched. For example, according to a 2021 report released by the International Renewable Energy Agency (IRENA),<sup>109</sup> over a 5 month period (November 2019 to March 2020), the expected capacity for 2030 increased from 3.2 to 8.2 GW. In addition, an electrolyzer with a capacity of 22 GW was announced in Australia. Further, new investments are being directed to the Arabian Peninsula. Three industries have announced a USD 5 billion project for a 4 GW green ammonia plant expected to start operating in Saudi Arabia in 2025.162 At the same time, a company at Al Dugm signed an understanding agreement with one group to invest USD 2.5 billion to start a green H<sub>2</sub> and green ammonia plant. China, in turn, expects to start operating electrolyzers of 70-80 GW by 2030.<sup>163</sup> In 2020 alone, 28 projects were announced across China. It is believed that by around 2030, the production of green  $H_2$ will become competitive, reaching a level of USD 2.60 kg<sup>-1</sup> and less than USD 1.50 in 2050.<sup>86</sup> Until then, the blue H<sub>2</sub>, with carbon capture, along with the production of green H<sub>2</sub> is the way to cleaner hydrogen production. This summarizes the main expansion projects in electrolyzer capacity by companies worldwide.

# 10. Green Hydrogen and Challenges for Chemistry

In the current global scenario, humankind is confronted with an oncoming scarcity of fossil fuel resources together with the ever-increasing need for energy. Energy is essential for human development and prosperity and a critical factor in achieving sustainable development.<sup>152-155</sup> Hydrogen is considered by several experts, the energy carrier for revolutionizing the energy system since it is a carbon-free fuel. Green hydrogen is a clean alternative for generating energy for the electricity, industry, heating, and transportation sectors and to meet the 2030 and 2050 agendas and, consequently, sustainable development.<sup>164-169</sup>

Considering hydrogen is a clean fuel capable of promoting sustainable energy development, a hydrogen economy is rising worldwide. Hydrogen fuel is crucial for decarbonisation and meeting climate neutrality (net zero) up to 2050. In regard to the UN Sustainable Development Goals (SDGs),<sup>169</sup> those goals are, by conception, indivisible and interlinked to each other. Or in other terms, when considering one specific SDG we should also consider many synergims and some trade-offs among them, which are fully described by a matrix of 17 goals by 169 targets. At the Table S2 (SI section) we point out six SDGs and their associated targets closely related to the sustainable nature of adopting green hydrogen as energy resource in the future. Among the SDGs, at first, the most closely related is the Goal 7 (affordable and clean energy) and all its targets (Table S2), such as "ensure universal access to affordable and modern energy services", including a "substantial increase of the share of renewable energy in the global energy energy mix" by "promoting investments in clean energy research technology", and "ensuring modern and sustainable energy services for developing countries". Accordingly, Goal 13 (climate action) is also met since transitioning from a carbon-based to a green hydrogen-based economy would consirerably decrease GHG emissions, which are responsible for global warming. Synergistically, by meeting Goal 13, major improvements are also likely to be reached in regard to the Goals 14 (life below water) and 15 (life on land), not presented in Table S2.

Additionally, green hydrogen is also transversally related to some other SDGs, such as Goal 3 (good health and well-being, principally in relation to "the reduction of deaths and illnesses from harzardous chemicals and pollutants from air, water, and soil" and "global health risk reduction and management") and Goal 9 (industry, innovation, and infrastructure by "developing sustainable and inclusive infraestructures and industrialization to significantly raise the industry share of employment and gross domestic product globally, but with special attention to the least developed countries").

Green hydrogen economy is also associated to Goal 11 (sustainable cities and communities, in the way it corroborates to "affordable and sustainable transport systems", and "to support positive economic, social, and environmental links to development planning, and also promoting inclusions, mitigation and adaptation to climate change") as well as the Goal 12 (responsible consumption and production, by "achieving the sustainable management and efficient use of natural resources" and "responsible management of chemicals and waste"), among others (Table S2).

By transitioning from a carbon-based economy to a hydrogen economy, there will be a drastic reduction in greenhouse compounds (GHGs) and the elevated-toxicity chemicals either exhausted from fossil fuel burning or during petroleum exploitation to all environmental compartments. Therefore, pollution-related diseases will also decrease proportionally. Goals 14 and 15 will also be met in a few decades by ceasing or drastically reducing onshore and offshore fossil fuel exploitation. Considering that 2021-2030 is the decade of the Ocean designed by the UN, the transitioning to a hydrogen economy could also synergistically go along with this movement and its actions. In fact, by decreasing the global dependency on fossil fuels for energy generation, it would alleviate considerably geopolitical tensions which historically occur among different countries. Ultimately, it would also corroborates with the Goal 16 (peace, justice, and strong institutions) and Goal 17 (artinership for the goals), which are critical to enable all the other SDGs.

Launching a hydrogen-based economy will demand from Chemistry, Engineering, and associated fields fast and solid actions to fill the gaps needed to become practical.<sup>134</sup> The bottlenecks in hydrogen-based energy open several opportunities for those fields. Furthermore, enabling conditions to adopt green hydrogen as an energy carrier for humankind will synergistically match Industry 4.0 and the Circular Chemistry/Circular Economy frameworks. However, there are some challenges ahead of us to be solved in the near future: (I) although the obvious benefits of employing green hydrogen as an energy source, it remains prohibitively expensive. New approaches for obtaining efficient and low-cost energy are required. Hydrogen as fuel needs to be equally affordable and readily available for every country around the world, regardless of its current degree of development; (II) hydrogen fuel plans are currently being implemented to address energy needs in some countries. On the other hand, those countries have varying maturity levels in using hydrogen in various contexts, using green hydrogen, fossil-based hydrogen (with or without carbon sequestration), or a combination of both at various scales. Widespread discussion and policy development are critical in order to determine how much green hydrogen will be genuinely adopted by society, hence determining how much infrastructure, research, development, and innovation will be done in the coming decades; (III) since green hydrogen relies on electrolysis, new electrolyzers and cost-effective and more efficient electrolyzer technologies (including the development of new materials) are critical to making green hydrogen competitive when compared with blue and brown

hydrogen; (IV) hydrogen storage and distribution is a key enabling factor to promote the hydrogen economy, and it is a real issue nowadays; (V) there is an urgency to transform the current infrastructure and materials for the (i) transportation (automotive, train, maritime, and aviation) system, (ii) industrial plants and processes; (iii) electricity grid (jointly to renewables, such as wind, biomass, solar PV, and tidal), and (iv) domestic sector by research and development and innovation (R&D&I); (VI) with the adoption of green hydrogen, some regions that are already facing freshwater scarcity will have to surpass this obstacle. It provides a new avenue for study into new methods for creating green hydrogen from seawater or wastewater.

## **11. Concluding Remarks**

Humanity is assuming a significant change of direction towards conscient energy production and consumption, enabling the hydrogen economy and sustainable development. Although green hydrogen is still costeffective and has important drawbacks, the development of new processes for guaranteeing the hydrogen chain seems feasible within the following decades. A large array of opportunities and challenges for the Chemical Sciences is ahead of us right now. We need to plan the energy matrix transition up to 2050, and the real clean hydrogen economy fully applied in all continents up to 2070.

Enabling sustainability necessitates ongoing efforts from various stakeholders in the political, industrial, economic, and social realms. Despite the numerous obstacles in (i) production, (ii) storage and distribution, and (iii) use and applications, the role of green hydrogen in the new world energy grid is conceivable and viable.

On a regional basis, South America plays a critical role in the green hydrogen chain. As a result, Brazil has a high chance of becoming a market leader in green  $H_2$ . The diversity of Brazil's renewable energy matrix (wind, solar, hydropower, and biofuels) creates opportunities for several projects in the short- and medium-terms, including production via mature technologies such as water electrolysis and use of renewable electricity via the existing grid, as well as storage and distribution of green  $H_2$  in the context of a new grid.

### **Supplementary Information**

Supplementary information is available free of charge at http://jbcs.sbq.org.br as PDF file.

# Acknowledgments

The authors would like to thank CNPq, INCT of Energy

and Environment, PRH27.1 ANP/FINEP and FAPESB, Project MEPHYSTO (Biocomplexidade e Interações Físico-Químico-Biológicas em Múltiplas Escalas no Atlântico Sudoeste) from the Brazilian Antarctica Program (CNPq No. 442695/2018-7). Special thanks to Ms Patricia Resende for the big help with the figures.

#### **Author Contributions**

Lilian L. N. Guarieiro was responsible for conceptualization, formal analysis, investigation, visualization, writing original draft, writing review and editing; Jeancarlo P. dos Anjos, Luciana A. da Silva, Alex A. B. Santos, Ewerton E. S. Calixto, Fernando L. P. Pessoa, Jose L. G. de Almeida, Miguel Andrade Filho, Flavio S. Marinho, and Gisele O. da Rocha were responsible for formal analysis, investigation, visualization, writing original draft and writing review; Jailson B. de Andrade was responsible for conceptualization, formal analysis, investigation, visualization, writing original draft, writing review and supervision.



Lílian L. N. Guarieiro received a degree in Chemistry from Centro Universitário de Lavras (2003), a master's degree in Organic Chemistry and a specialization in Petroleum Chemistry from Federal University of Rio de Janeiro (2006), and a

PhD in Analytical Chemistry from Federal University of Bahia (2010); she was in the sandwich doctorate program at Virginia Polytechnic Institute in Blacksburg, Virginia, USA; and was a post-doc at the National Institute of Science and Technology for Energy and Environment (2011). She is currently the coordinator of the professional master's program in sustainable development at SENAI CIMATEC. She has experience in environmental chemistry, analytical chemistry, and organic chemistry, with an emphasis on oil, gas, and biofuels.



Jeancarlo P. dos Anjos received a degree in Chemistry (2008) and a master's degree in agrochemistry (2010) from UFLA, and a PhD in Chemistry from UFBA (2014) with an emphasis on Analytical Chemistry. He was a postdoctoral fellow at

the National Institute of Science and Technology in Energy and Environment (2014-2016). He is an adjunct professor and vice-coordinator of the professional master's degree program in sustainable development at SENAI CIMATEC University Center. He has experience in chemistry, working mainly with the development and validation of analytical methods, liquid and gas chromatography, sample preparation techniques, quality control of beverages, and environmental pollutants.



Luciana A. da Silva received a PhD from the Universidade Federal da Bahia (UFBA) in 2001, and during the 2006 academic year, she was a postdoctoral fellow in Environmental Science and Engineering in the Division of Engineering

and Applied Science at the California Institute of Technology (CALTECH), USA, working with hybrid photocatalytic systems for hydrogen production. She was an affiliate member of the Brazilian Academy of Sciences (2010-2014) and is currently a full professor at UFBA. Her research interests are in the areas of photocatalytic hydrogen production and the synthesis and optical properties of new semiconductor materials applied to photocatalytic reactions.



Alex Á. B. Santos received a DSc from the Energy and Environment Program of the Interdisciplinary Center for Energy and Environment (CiEnAm), Federal University of Bahia (2010); a degree in Mechanical Engineering from the Federal University

of Bahia (1998); and a master's degree in Mechanical Engineering from the State University of Campinas (2001). He is a professor and researcher at SENAI CIMATEC and a senior member of the Brazilian Society of Engineering and Mechanical Sciences (ABCM). He is also coordinator of the Stricto Sensu Graduate Program in Computational Modeling and Industrial Technology. His research interests are in the areas of industrial combustion, formation and control of soot and NOx, energy, thermal engineering, industrial maintenance, energy efficiency of processes and industrial equipment.



*Ewerton E. S. Calixto* graduated in Chemical Engineering from Federal University of Campina Grande (UFCG) in 2007, concluded the master's degree in the area of Chemical Process Integration from Federal University of Rio de Janeiro

(UFRJ) in 2011 and concluded the doctorate in the same area also in UFRJ. Professional experience in process intensification of chemical and biochemical processes (process integration, mass and energy integration), process analysis (modeling, simulation and process optimization) and also experience in onshore and offshore chemical/oil process units. Ewerton worked for large companies such as Chemtech, Amec and Siemens. He is currently Adjunct Professor of the Chemical Engineering course, collider and researcher of the Chemical and Biochemical Process Intensification Group (GIPQB) in Brazil of University Center SENAI CIMATEC in Salvador-BA, Brazil.



Fernando L. P. Pessoa received a PhD in Chemical Engineering from the Federal University of Rio de Janeiro and Lyngby University (Denmark) (1992). He worked at the Federal University of Bahia as a researcher (4 years), at the Camaçari-Bahia

Petrochemical Complex (6 years) and at the UFRJ Chemistry School for 25 years, where he became Full Professor. He is currently a Volunteer Professor at EQ-UFRJ and Full Professor at the SENAI CIMATEC University Center. He is Coordinator of the Competence Center for Process Intensification at SENAI-CIMATEC. He has experience in the field of Chemical Engineering, with an emphasis on Applied Thermodynamics and Process Engineering, working mainly on the following subjects: oil, petrochemistry, natural products, supercritical fluid and phase balance.



José L. G. de Almeida graduated with a degree in Chemical Engineering from UFRJ (1979); received a master's degree in Chemical Engineering from Coppe UFRJ (1983) and a doctorate in catalysis from Université Claude Bernard, Lyon,

France (1995); graduated from the Advanced Business Management Program, Instituto Internacional San Telmo, Spain (2007); and achieved specialization in data sciences at UFBA (2020). Fluent in English, French, and Spanish, and intermediate level in German. General director of DETEN Química S.A. for 12 years, with experience in project management (R&D). Currently works at SENAI CIMATEC as an executive manager, responsible for the areas of chemistry, energy efficiency, pulp and paper, environment, food, and laboratories.



Miguel Andrade Filho received a master's degree in energy industry regulation from Universidade Salvador (2007); graduated with a degree in Mechanical Engineering from the Federal University of Bahia (1976); specialized in

petroleum and petrochemical equipment (PETROBRAS, 1977); received an MBA in business administration from Universidade Federal da Bahia; and currently works as a consultant, researcher, and new business manager at SENAI CIMATEC University Center. He has experience in the areas of industrial maintenance, marketing, and management in the oil and natural gas processing industry, working mainly in the areas of quality, reliability, technology, maintenance, management, and marketing. He has published works on the evaluation of biodiesel B5 and B20 in captive fleets and is co-author of the Wind and Solar Atlas of the state of Bahia, among others.



Flavio S. Marinho received a PhD in computational modeling and industrial technologies (2020), master's degree in business administration (2005) and marketing (2000), and a bachelor's degree in social communication (1997).

Professional career includes experience as an executive, consultant, professor, and academic researcher in the fields of new business development, innovation, technological entrepreneurship, startups, open innovation, and related subjects.



Gisele O. da Rocha has a Chemistry degree from Universidade Estadual de Maringá (UEM, 1998), a PhD in Chemistry from Universidade Estadual Paulista (UNESP, 2003), with a supervised internship at the Division of Environmental

Health and Risk Management, School of Geography, The University of Birmingham, Birmingham, United Kingdom (2002). She did a 3-years post-doc at the Universidade Federal da Bahia (UFBA, 2006). Also, she took a 1-year sabbatical at the Department of Atmospheric and Oceanic Sciences at the University of California, Los Angeles (UCLA, 2016), Los Angeles, USA. She is an Associate Professor at Institute of Chemistry from UFBA since 2006.



Jailson B. de Andrade is a full professor and deputy provost for research and graduate studies at SENAI-CIMATEC, member of the Brazilian Academy of Sciences (regional VP) and Bahia Academy of Science (president), and fellow of the

Royal Society of Chemistry. He was honored as a Knight of the National Order of Scientific Merit by the President of the Republic of Brazil (Commendateur in 1998 and Grã-Cruz in 2009) and received the most important decoration of the Brazilian Chemical Society, the Simão Mathias Medal, in 2007. He is the chair of the National Institute for Science and Technology in Energy and Environment since 2008 and coordinator of the Interdisciplinary Center in Energy and Environment (UFBA).

# References

- 1. Gao, Y.; Gao, X.; Zhang, X.; Engineering 2017, 3, 272.
- Rezende, M.; de Lima, A. L.; Silva, B. V.; Mota, C. J. A.; Torres, E. A.; da Rocha, G. O.; Cardozo, I. M. M.; Costa, K. P.; Guarieiro, L. L. N.; Pereira, P. A. P.; Martinez, S.; de Andrade, J. B.; *J. Braz. Chem. Soc.* **2021**, *32*, 1301.
- Pinto, A. C.; Guarieiro, L. L. N.; Rezende, M. J. C.; Ribeiro, N. M.; Torres, E. A.; Lopes, W. A.; Pereira, P. A. P.; de Andrade, J. B.; *J. Braz. Chem. Soc.* 2005, *16*, 1313.
- 4. ALLIANZ: A Emergente Indústria do Hidrogênio pode Ajudar a Enfrentar Mudanças Climáticas, mas seus Riscos Complexos Precisam ser Gerenciados, https://www.segs. com.br/seguros/287750-allianz-a-emergente-industria-dohidrogenio-pode-ajudar-a-enfrentar-mudancas-climaticas-masseus-riscos-complexos-precisam-ser-gerenciados, accessed in March 2022.
- ScienceDirect, https://www.sciencedirect.com/, accessed in March 2022.
- 6. VOSviewer version 1.6.17, https://www.vosviewer.com/, accessed in March 2022.
- Greenwood, N. N.; Earnshaw, A.; *Chemistry of the Elements*, 2<sup>nd</sup> ed.; Butterworth-Heinemann: Oxford, 1997.
- 8. Prager, S. C.; Int. J. Adv. Network, Monit. Controls 2019, 4, 1.
- Arcavi, I. In *Handbook of Supernovae*; Alsabti, A. W.; Murdin, P., eds.; Springer International Publishing: Cham, 2017, p. 239-276.
- West, J. B.; Am. J. Physiol.: Lung Cell. Mol. Physiol. 2014, 307, L1.
- Lima, G.; Barbosa, L.; Filgueira, C.; *Quim. Nova* 2019, 42, 1125.
- Abe, J. O.; Popoola, A. P. I.; Ajenifuja, E.; Popoola, O. M.; *Int. J. Hydrogen Energy* **2019**, *44*, 15072.
- 13. Rifkin, J.; The Hydrogen Economy; Penguin: London, 2003.
- 14. Sazali, N.; Int. J. Hydrogen Energy 2020, 45, 18753.
- Zore, U. K.; Yedire, S. G.; Pandi, N.; Manickam, S.; Sonawane, S. H.; *Ultrason. Sonochem.* **2021**, *73*, 105536.
- 16. Lubitz, W.; Tumas, W.; Chem. Rev. 2007, 107, 3900.
- Lui, J.; Chen, W.; Tsang, D. C. W.; You, S.; *Renewable Sustainable Energy Rev.* 2020, 134, 110365.
- Arregi, A.; Amutio, M.; Lopez, G.; Bilbao, J.; Olazar, M.; Energy Convers. Manage. 2018, 165, 696.
- Kovač, A.; Paranos, M.; Marciuš, D.; *Int. J. Hydrogen Energy* 2021, 46, 10016.
- Velazquez, A. A.; Dodds, P. E.; *Energy Policy* 2020, 138, 111300.
- National Renewable Energy Laboratory (NREL); The Green Hydrogen Report - The 1995 Progress Report of the Secretary of Energy's Hydrogen Technical Advisory Panel; NREL: Golden, 1995.

- 22. State of California; Senate bill No. 1505. Chapter 877; Legislative Counsel Digest: USA, 2006; http://www. leginfo.ca.gov/pub/05-06/bill/sen/sb\_1501-1550/sb\_1505\_ bill\_20060930\_chaptered.pdf, accessed in March 2022.
- 23. European Parliament; Written Declaration on Establishing a Green Hydrogen Economy and a Third Industrial Revolution in Europe Through a Partnership with Committed Regions and Cities, SMEs and Civil Society Organisations; 2007, https:// www.europarl.europa.eu/doceo/document/DCL-6-2007-0016\_EN.pdf, accessed in March 2022.
- NACFE; Making Sense of Heavy-Duty Hydrogen Fuel Cell Tractors, https://nacfe.org/emerging-technology/electrictrucks-2/making-sense-of-heavy-duty-hydrogen-fuel-celltractors/, accessed in March 2022.
- 25. OceanBased Perpetual Energy; All About OceanBased Perpetual Energy's Clean "Green Hydrogen", https:// oceanbased.energy/all-about-oceanbased-perpetual-energysclean-green-hydrogen/, accessed in March 2022.
- Global Energy Infrastructure (GEI); Hydrogen Data Telling a Story, https://globalenergyinfrastructure.com/articles/2021/03march/hydrogen-data-telling-a-story/, accessed in March 2022.
- Imdahl, C.; Blume, C.; Blume, S.; Zellmer, S.; Gensicke, M.; Herrmann, C.; *Procedia CIRP* 2021, 98, 583.
- 28. Newborough, M.; Cooley, G.; Fuel Cells Bull. 2020, 2020, 16.
- Yu, M.; Wang, K.; Vredenburg, H.; *Int. J. Hydrogen Energy* 2021, 46, 21261.
- Capurso, T.; Stefanizzi, M.; Torresi, M.; Camporeale, S. M.; Energy Convers. Manage. 2022, 251, 114898.
- 31. Dincer, I.; Int. J. Hydrogen Energy 2012, 37, 1954.
- Office of Nuclear Energy; 3 Reasons Why Nuclear is Clean and Sustainable, https://www.energy.gov/ne/articles/3-reasonswhy-nuclear-clean-and-sustainable, accessed in March 2022.
- 33. El-Emam, R. S.; Özcan, H.; J. Cleaner Prod. 2019, 220, 593.
- 34. Nowotny, J.; Hoshino, T.; Dodson, J.; Atanacio, A. J.; Ionescu, M.; Peterson, V.; Prince, K. E.; Yamawaki, M.; Bak, T.; Sigmund, W.; Veziroglu, T. N.; Alim, M. A.; *Int. J. Hydrogen Energy* **2016**, *41*, 12812.
- 35. European Comission; Questions and Answers on the EU Taxonomy Complementary Climate Delegated Act Covering Certain Nuclear and Gas Activities, https://ec.europa.eu/ commission/presscorner/detail/en/QANDA\_22\_712, accessed in March 2022.
- 36. Fossil Gas and Nuclear are now "Green" says the EU, but What Does this Mean for Us?, https://www.euronews.com/ green/2022/02/02/fossil-gas-and-nuclear-are-now-green-saysthe-eu-but-what-does-this-mean-for-us, accessed in March 2022.
- European Commission Declares Nuclear and Gas to be Green, https://www.dw.com/en/european-commission-declaresnuclear-and-gas-to-be-green/a-60614990, accessed in March 2022.

- 7 Reasons Why Nuclear Energy is Not the Answer to Solve Climate Change, https://www.oneearth.org/the-7-reasons-whynuclear-energy-is-not-the-answer-to-solve-climate-change/, accessed in March 2022.
- Portal Hidrogênio Verde, Aliança Brasil-Alemanha, https:// www.h2verdebrasil.com.br/empresa/recupera-do-brasil/, accessed in March 2022.
- Energy Cities; 50 Shades of (Grey and Blue and Green) Hydrogen, https://energy-cities.eu/50-shades-of-grey-and-blueand-green-hydrogen/, accessed in March 2022.
- Energy Observer; What Potential for Natural Hydrogen?, https://www.energy-observer.org/resources/natural-hydrogen, accessed in March 2022.
- The Hydrogen Color Spectrum, https://www.nationalgrid.com/ stories/energy-explained/hydrogen-colour-spectrum, accessed in March 2022.
- MME Presents the National Hydrogen Program, https:// www.ctadv.com.br/newslettereng/mme-presents-the-nationalhydrogen-program/, accessed in March 2022.
- ENSE; Certificados de Origem Energética, https://www.enseepe.pt/news/certificados-de-origem-energetica/, accessed in March 2022.
- 45. Huang, H.; Yu, Y.; Chung, K. H.; Energy Fuels 2009, 23, 4420.
- Martino, M.; Ruocco, C.; Meloni, E.; Pullumbi, P.; Palma, V.; *Catalysts* 2021, 11, 547.
- 47. Stone, C.; Morrison, A. E.; Solid State Ionics 2002, 152-153, 1.
- 48. Leroy, R.; Int. J. Hydrogen Energy 1983, 8, 401.
- 49. Lamy, C.; Millet, P.; J. Power Sources 2020, 447, 227350.
- Wang, M.; Wang, Z.; Gong, X.; Guo, Z.; *Renewable Sustainable Energy Rev.* 2014, 29, 573.
- Park, S.; Shao, Y.; Liu, J.; Wang, Y.; *Energy Environ. Sci.* 2012, 5, 9331.
- 52. Flis-Kabulska, I.; Flis, J.; Corros. Sci. 2016, 112, 255.
- 53. Grubb, W. T.; J. Electrochem. Soc. 1959, 106, 275.
- Kamaroddin, M. F. A.; Sabli, N.; Abdullah, T. A. T.; Siajam, S. I.; Abdullah, L. C.; Jalil, A. A.; Ahmad, A.; *Membranes* 2021, 11, 810.
- Kim, K.; Habas, S. E.; Schaidle, J. A.; Logan, B. E.; *Bioresour*. *Technol.* 2019, 293, 122067.
- Funk, J. E.; Reinstrom, R. M.; Ind. Eng. Chem. Process Des. Dev. 1966, 5, 336.
- Lange, M.; Roeb, M.; Sattler, C.; Pitz-Paal, R.; *Energy* 2014, 67, 298.
- Mao, Y.; Gao, Y.; Dong, W.; Wu, H.; Song, Z.; Zhao, X.; Sun, J.; Wang, W.; *Appl. Energy* **2020**, *267*, 114860.
- Safari, F.; Dincer, I.; Energy Convers. Manage. 2020, 205, 112182.
- 60. Mehrpooya, M.; Habibi, R.; J. Cleaner Prod. 2020, 275, 123836.
- Dan, H.: Sulfur-Iodine Thermochemical Cycle For Hydrogen Production; Bachelor Thesis, Central Ostrobothnia University of Applied Sciences, Kokkola, Finland, 2009, available at https:// core.ac.uk/download/pdf/37987793.pdf, accessed in March 2022.

- El-Khouly, M. E.; El-Mohsnawy, E.; Fukuzumi, S.; J. Photochem. Photobiol., C 2017, 31, 36.
- 63. Fujishima, A.; Honda, K.; Nature 1972, 238, 37.
- 64. Chowdhury, P.; Malekshoar, G.; Ray, A.; Inorganics 2017, 5, 34.
- 65. Melo, M. O.; Silva, L. A.; J. Braz. Chem. Soc. 2011, 22, 1399.
- Teixeira, I. F.; Quiroz, J.; Homsi, M. S.; Camargo, P. H. C.; J. Braz. Chem. Soc. 2020, 31, 211.
- Melo, M. O.; Silva, L. A.; J. Photochem. Photobiol., A 2011, 226, 36.
- 68. Yao, Y.; Gao, X.; Li, Z.; Meng, X.; Catalysts 2020, 10, 335.
- Souza, E. A.; Araújo, R. J.; Silva, M. V. S.; Silva, L. A.; SN Appl. Sci. 2019, 1, 1390.
- Souza, L. S. A.; Guarieiro, L. L. N.; Santos, A. A. B.; *Rev. Virtual Quim.* 2016, 8, 1192.
- Kumaravel, V.; Imam, M.; Badreldin, A.; Chava, R.; Do, J.; Kang, M.; Abdel-Wahab, A.; *Catalysts* **2019**, *9*, 276.
- 72. Hong, E.; Kim, J. H.; Int. J. Hydrogen Energy 2014, 39, 9985.
- Silva, L. A.; Ryu, S. Y.; Choi, J.; Choi, W.; Hoffmann, M. R.; J. Phys. Chem. C 2008, 112, 12069.
- Grigioni, I.; Bernareggi, M.; Sinibaldi, G.; Dozzi, M. V.; Selli, E.; *Appl. Catal.*, A **2016**, *518*, 176.
- 75. Yuan, Y.; Lu, H.; Yu, Z.; Zou, Z.; ChemSusChem 2015, 8, 4113.
- Guerrero-Araque, D.; Acevedo-Peña, P.; Ramírez-Ortega, D.; Lartundo-Rojas, L.; Gómez, R.; *J. Chem. Technol. Biotechnol.* 2017, 92, 1531.
- Almeida, C. G.; Araujo, R. B.; Yoshimura, R. G.; Mascarenhas, A. J. S.; Silva, A. F.; Araujo, C. M.; Silva, L. A.; *Int. J. Hydrogen Energy* 2014, 39, 1220.
- 78. Orak, C.; Yüksel, A.; Int. J. Energy Res. 2021, 45, 12898.
- Guerrero-Araque, D.; Acevedo-Peña, P.; Ramírez-Ortega, D.; Calderon, H. A.; Gómez, R.; *Int. J. Hydrogen Energy* 2017, 42, 9744.
- Monteiro, D. S.; Silva, M. V. S.; Silva, L. A.; J. Braz. Chem. Soc. 2020, 31, 886.
- Teixeira, I. F.; Barbosa, E. C. M.; Tsang, S. C. E.; Camargo, P. H. C.; *Chem. Soc. Rev.* **2018**, *47*, 7783.
- Karagöz, S.; Tsotsis, T. T.; Manousiouthakis, V. I.; Int. J. Hydrogen Energy 2020, 45, 7339.
- Osman, A. I.; Skillen, N. C.; Robertson, P. K. J.; Rooney, D. W.; Morgan, K.; *Int. J. Hydrogen Energy* **2020**, *45*, 34494.
- Hydrogen Council, https://hydrogencouncil.com/en/, accessed in March 2022.
- Rocha, G. O.; dos Anjos, J. P.; Andrade, J. B. In *Water Challenges and Solutions on a Global Scale*; Ahuja, S.; de Andrade, J. B.; Dionysiou, D. D.; Hristovski, K. D.; Loganathan, B. G., eds.; American Chemical Society: Washington, DC, 2015, p. 71-94.
- 86. Carbon-Neutral Blue Hydrogen can be more than a Bridge in a Transformed Hydrogen Economy, https://www.powermag.com/ carbon-neutral-blue-hydrogen-can-be-more-than-a-bridge-in-atransformed-hydrogen-economy/, accessed in March 2022.

- da Rocha, G. O.; dos Anjos, J. P.; de Andrade, J. B.; *An. Acad. Bras. Cienc.* 2015, 87, 569.
- Oliveira, A. M.; Beswick, R. R.; Yan, Y.; *Curr. Opin. Chem. Eng.* 2021, *33*, 100701.
- Mosca, L.; Jimenez, J. A. M.; Wassie, S. A.; Gallucci, F.; Palo, E.; Colozzi, M.; Taraschi, S.; Galdieri, G.; *Int. J. Hydrogen Energy* **2020**, *45*, 7266.
- Liu, Z.; Si, B.; Li, J.; He, J.; Zhang, C.; Lu, Y.; Zhang, Y.; Xing, X.; Curr. Opin. Biotechnol. 2018, 50, 25.
- Meena, R. A. A.; Banu, J. R.; Kannah, R. Y.; Yogalakshmi, K. N.; Kumar, G.; *Bioresour. Technol.* **2020**, *298*, 122449.
- Bolzonella, D.; Battista, F.; Cavinato, C.; Gottardo, M.; Micolucci, F.; Lyberatos, G.; Pavan, P.; *Bioresour. Technol.* 2018, 257, 311.
- Lam, M. K.; Loy, A. C. M.; Yusup, S.; Lee, K. T. In *Biohydrogen*, 2<sup>nd</sup> ed.; Pandey, A.; Mohan, S. V.; Chang, J.-S.; Hallenbeck, P. C.; Larroche, C., eds.; Elsevier: Amsterdam, Netherlands, 2019, p. 219-245.
- Gopalakrishnan, B.; Khanna, N.; Das, D. In *Biohydrogen*; Pandey, A.; Mohan, S. V.; Chang, J.-S.; Hallenbeck, P. C.; Larroche, C., eds.; Elsevier: Amsterdam, Netherlands, 2019, p. 79-122.
- Mao, C.; Feng, Y.; Wang, X.; Ren, G.; *Renewable Sustainable* Energy Rev. 2015, 45, 540.
- Abdalla, A. M.; Hossain, S.; Nisfindy, O. B.; Azad, A. T.; Dawood, M.; Azad, A. K.; *Energy Convers. Manage.* 2018, 165, 602.
- Hua, T. Q.; Ahluwalia, R. K.; Peng, J.-K.; Kromer, M.; Lasher, S.; McKenney, K.; Direito, K.; Sinha, J.; *Int. J. Hydrogen Energy* 2011, *36*, 3037.
- Tietze, V.; Luhr, S.; Stolten, D. In Hydrogen Science and Engineering : Materials, Processes, Systems and Technology; Stolten, D.; Emonts, B., eds.; Wiley-VCH Verlag GmbH & Co. KGaA: Weinheim, Germany, 2016, p. 659-690.
- Doğan, M.; Selek, A.; Turhan, O.; Kızılduman, B. K.; Bicil, Z.; Fuel 2021, 303, 121335.
- 100. Papadias, D. D.; Ahluwalia, R. K.; Int. J. Hydrogen Energy 2021, 46, 34527.
- Sapre, S.; Vyas, M.; Pareek, K.; *Int. J. Hydrogen Energy* 2021, 46, 16685.
- 102. Ishimoto, Y.; Voldsund, M.; Nekså, P.; Roussanaly, S.; Berstad, D.; Osk, S.; *Int. J. Hydrogen Energy* **2020**, *45*, 32865.
- Tarkowski, R.; *Renewable Sustainable Energy Rev.* 2019, 105, 86.
- 104. Hassan, I. A.; Ramadan, H. S.; Saleh, M. A.; Hissel, D.; Renewable Sustainable Energy Rev. 2021, 149, 111311.
- 105. Godula-Jopek, A.; Jehle, W.; Wellnitz, J.; Hydrogen Storage Technologies New Materials, Transport, and Infrastructure; Wiley-VCH: Weinheim, 2012.
- Shiraz, H. G.; Tavakoli, O.; *Renewable Sustainable Energy Rev.* 2017, 74, 104.

- 107. Tozzini, V.; Pellegrini, V.; Phys. Chem. Chem. Phys. 2013, 15, 80.
- 108. Ugurlu, A.; Oztuna, S.; Int. J. Hydrogen Energy 2020, 45, 35269.
- 109. International Renewable Energy Agency (IRENA); Green Hydrogen Supply: A Guide to Policy Making, https://irena.org/ publications/2021/May/Green-Hydrogen-Supply-A-Guide-To-Policy-Making, accessed in March 2022.
- Netzer, C.; Ahmed, A.; Gruber, A.; Løvås, T.; Combust. Flame 2021, 232, 111520.
- 111. Global Crude Steel Output Decreases by 0.9% in 2020, https:// www.worldsteel.org/media-centre/press-releases/2021/Globalcrude-steel-output-decreases-by-0.9--in-2020.html, accessed in March 2022.
- 112. International Renewable Energy Agency (IRENA); Innovation Landscape for a Renewable-Powered Future: Solutions to Integrate Variable Renewables; IRENA: Abu Dhabi, 2019, https://www.irena.org/-/media/Files/IRENA/Agency/ Publication/2019/Feb/IRENA\_Innovation\_Landscape\_2019\_ report.pdf, accessed in March 2022.
- 113. Zini, G.; Dalla Rosa, A.; Int. J. Hydrogen Energy 2014, 39, 107.
- 114. Maggio, G.; Nicita, A.; Squadrito, G.; *Int. J. Hydrogen Energy* **2019**, *44*, 11371.
- 115. Bünger, U.; Michalski, J.; Crotogino, F.; Kruck, O. In *Compendium of Hydrogen Energy*, vol. 4; Ball, M.; Basile, A.; Veziroğlu, N. T.; Elsevier: Cambridge, 2016, p. 133.
- 116. Rambhujun, N.; Salman, M. S.; Wang, T.; Pratthana, C.; Sapkota, P.; Costalin, M.; Lai, Q.; Aguey-Zinsou, K.-F.; *MRS Energy Sustainability* **2020**, *7*, 33.
- 117. Nicita, A.; Maggio, G.; Andaloro, A. P. F.; Squadrito, G.; *Int. J. Hydrogen Energy* **2020**, *45*, 11395.
- Moreno-Gómez, A. L.; Gutiérrez-Antonio, C.; Gómez-Castro,
  F. I.; Hernández, S.; *Chem. Eng. Process. Process Intensif.* 2021, 159, 108250.
- Kaźmierczak, U.; Kulczycki, A.; J. KONES Powertrain Transp. 2017, 24, 83.
- 120. Ito, A.; Langefeld, B.; Götz, N.; *The Future of Steelmaking How the European Steel Industry Can Achieve Carbon Neutrality*; Roland Berger GMBH: Munich, 2020.
- 121. Zeng, S.; Lan, Y.; Huang, J.; Int. J. Greenhouse Gas Control 2009, 3, 675.
- 122. Lundgren, J.; Ekbom, T.; Hulteberg, C.; Larsson, M.; Grip, C.
  E.; Nilsson, L.; Tunå, P.; *Appl. Energy* **2013**, *112*, 431.
- 123. Chen, X.; Böttler, H.; Scholtissek, A.; Hasse, C.; Chen, Z.; Combust. Flame 2021, 232, 111532.
- 124. Sui, R.; Liang, W.; Zhang, L.; Mantzaras, J.; Law, C. K.; Combust. Flame **2020**, 211, 270.
- 125. Ali, G.; Zhang, T.; Wu, W.; Zhou, Y.; *Int. J. Hydrogen Energy* 2020, 45, 9200.
- 126. Elbaz, A. M.; Mannaa, O.; Roberts, W. L.; *Int. J. Hydrogen Energy* **2021**, *46*, 30494.
- 127. Zhang, F.; Chen, G.; Wu, D.; Li, T.; Zhang, Z.; Wang, N.; Int. J. Hydrogen Energy 2021, 46, 23075.

- 128. Li, L.; Yuan, Z.; Xiang, Y.; Fan, A.; Int. J. Hydrogen Energy 2018, 43, 12491.
- 129. Park, S.; Int. J. Hydrogen Energy 2021, 46, 25712.
- 130. Rudolph, C.; Atakan, B.; Energy 2021, 218, 119375.
- 131. Mei, B.; Zhang, J.; Shi, X.; Xi, Z.; Li, Y.; Combust. Flame **2021**, 231, 111472.
- Sebastião, I. B.; Qiao, L.; Alexeenko, A.; Combust. Flame 2018, 198, 40.
- 133. Zhang, Z.; Wang, C.; Luo, X.; Guo, Y.; Wan, Y.; Li, Q.; *Combust. Flame* **2021**, *225*, 364.
- 134. Cardoso, J. S.; Silva, V.; Rocha, R. C.; Hall, M. J.; Costa, M.; Eusébio, D.; J. Cleaner Prod. 2021, 296, 126562.
- 135. Eckart, S.; Cai, L.; Fritsche, C.; vom Lehn, F.; Pitsch, H.; Krause, H.; *Fuel* **2021**, *293*, 120321.
- Choe, J.; Sun, W.; Ombrello, T.; Carter, C.; *Combust. Flame* 2021, 228, 430.
- 137. Jójka, J.; Ślefarski, R.; Energies 2021, 14, 662.
- 138. Goeb, D.; Davidovic, M.; Cai, L.; Pancharia, P.; Bode, M.; Jacobs, S.; Beeckmann, J.; Willems, W.; Heufer, K. A.; Pitsch, H.; Proc. Combust. Inst. 2021, 38, 3417.
- 139. Wang, S.; Elbaz, A. M.; Wang, Z.; Roberts, W. L.; Combust. Flame 2021, 232, 111521.
- 140. Jithin, E. V.; Raghuram, G. K. S.; Keshavamurthy, T. V.; Velamati, R. K.; Prathap, C.; Varghese, R. J.; *Renewable Sustainable Energy Rev.* 2021, 146, 111178.
- 141. Hoda, A.; Rahman, T. M. R.; Asrar, W.; Khan, S. A.; Combust. Sci. Technol. 2021, in press, DOI: 10.1080/00102202.2021.1882441.
- 142. Silva, L. C. P.; Wilfinger, M. M.; Murari, T. B.; Filho, A. S. N.; Moret, M. A.; Santos, A. A. B.; *Energy Rep.* **2021**, 7, 4139.
- 143. Jung, S.-W.; Lee, E. K.; Kim, J. H.; Lee, S.-Y.; Solid State Ionics 2020, 344, 115134.
- 144. Baroutaji, A.; Wilberforce, T.; Ramadan, M.; Olabi, A. G.; *Renewable Sustainable Energy Rev.* **2019**, *106*, 31.
- Lipman, T. E. In *Transportation, Land Use, and Environmental Planning*; Deakin, E., ed.; Elsevier: USA, 2020, p. 217-236.
- 146. Nadaleti, W. C.; dos Santos, G. B.; Lourenço, V. A.; Int. J. Hydrogen Energy 2020, 45, 24190.
- 147. Nefedova, L.; Degtyarev, K.; Kiseleva, S.; Berezkin, M.; E3S Web Conf. 2021, 265, 04011.
- 148. Frischmuth, F.; Härtel, P.; Energy 2022, 238, 121598.
- 149. Gondal, I. A.; Masood, S. A.; Khan, R.; *Int. J. Hydrogen Energy* 2018, 43, 6011.
- 150. Thapa, B. S.; Neupane, B.; Yang, H. S.; Lee, Y. H.; *Int. J. Hydrogen Energy* **2021**, *46*, 22256.
- Moriarty, P.; Honnery, D.; *Int. J. Hydrogen Energy* 2019, 44, 16029.
- 152. Apostolou, D.; Welcher, S. N.; *Int. J. Hydrogen Energy* **2021**, 46, 6885.
- 153. Kopteva, A.; Kalimullin, L.; Tcvetkov, P.; Soares, A.; *Energies* 2021, *14*, 718.
- 154. Jovan, D. J.; Dolanc, G.; Energies 2020, 13, 6599.

- 155. Noussan, M.; Raimondi, P. P.; Scita, R.; Hafner, M.; Sustainability **2020**, 13, 298.
- 156. Collera, A. A.; Agaton, C. B.; *Int. J. Energy Econ. Policy* **2021**, *11*, 37.
- 157. Nadaleti, W. C.; dos Santos, G. B.; Lourenço, V. A.; Int. J. Hydrogen Energy 2020, 45, 1373.
- 158. Mostafaeipour, A.; Dehshiri, S. S. H.; Dehshiri, S. J. H.; Almutairi, K.; Taher, R.; Issakhov, A.; Techato, K.; *Int. J. Hydrogen Energy* **2021**, *46*, 31174.
- 159. Kauw, M.; Benders, R. M. J.; Visser, C.; Energy 2015, 90, 208.
- 160. International Energy Agency (IEA); The Future of Hydrogen: Seizing Today's Opportunities, https://www.iea.org/reports/ the-future-of-hydrogen, accessed in March 2022.
- 161. ARGUS; Q&A: Brazil Exploring Green Hydrogen Advantages, https://www.argusmedia.com/en/news/2211151-qa-brazilexploring-green-hydrogen-advantages, accessed in March 2022.
- 162. Air Products, ACWA Power and NEOM Sign Agreement for \$5 Billion Production Facility in NEOM Powered by Renewable Energy for Production and Export of Green Hydrogen to Global Markets, available at https://www. airproducts.com/news-center/2020/07/0707-air-products-

agreement-for-green-ammonia-production-facility-for-exportto-hydrogen-market, accessed in March 2022.

- 163. The Economic Times, available at https://economictimes. indiatimes.com/industry/indl-goods/svs/chem-/-fertilisers/ acme-tatweer-to-invest-2-5-billion-to-set-up-green-ammoniaunit-in-oman/articleshow/81649927.cms, accessed in March 2022.
- Trattner, A.; Klell, M.; Radner, F.; *Int. J. Hydrogen Energy* 2022, 47, 2059.
- 165. Lux, B.; Pfluger, B.; Appl. Energy 2020, 269, 115011.
- Bataille, C.; Nilsson, L. J.; Jotzo, F.; *Energy Clim. Change* 2021, 2, 100059.
- 167. Falcone, P. M.; Hiete, M.; Sapio, A.; *Curr. Opin. Green* Sustainable Chem. 2021, 31, 100506.
- 168. Zhang, B.; Zhang, S.-X.; Yao, R.; Wu, Y.-H.; Qiu, J.-S.; J. Electron. Sci. Technol. 2021, 19, 100080.
- UN Sustainable Development Goals, https://www.un.org/ sustainabledevelopment/, accessed in March 2022.

Submitted: September 30, 2021 Published online: March 24, 2022